SAP Customer Connection for SAP Global Trade Services

Final Delivery Call – Status Update MPROVEMENT REQUESTS & DELIVERED SOLUTIONS

Nadine EnglerSAP Customer Connection Project ManagerChristin MunickSAP GTS Product Management

February, 2021

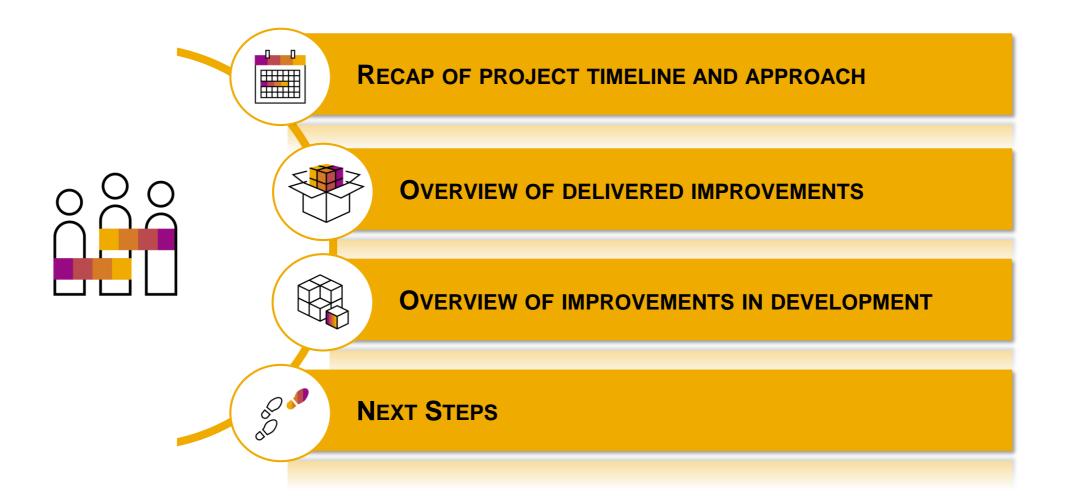
The information in this presentation is confidential and proprietary to SAP and may not be disclosed without the permission of SAP.

Except for your obligation to protect confidential information, this presentation is not subject to your license agreement or any other service or subscription agreement with SAP. SAP has no obligation to pursue any course of business outlined in this presentation or any related document, or to develop or release any functionality mentioned therein.


This presentation, or any related document and SAP's strategy and possible future developments, products and or platforms directions and functionality are all subject to change and may be changed by SAP at any time for any reason without notice. The information in this presentation is not a commitment, promise or legal obligation to deliver any material, code or functionality. This presentation is provided without a warranty of any kind, either express or implied, including but not limited to, the implied warranties of merchantability, fitness for a particular purpose, or non-infringement. This presentation is for informational purposes and may not be incorporated into a contract. SAP assumes no responsibility for errors or omissions in this presentation, except if such damages were caused by SAP's intentional or gross negligence.

All forward-looking statements are subject to various risks and uncertainties that could cause actual results to differ materially from expectations. Readers are cautioned not to place undue reliance on these forward-looking statements, which speak only as of their dates, and they should not be relied upon in making purchasing decisions.

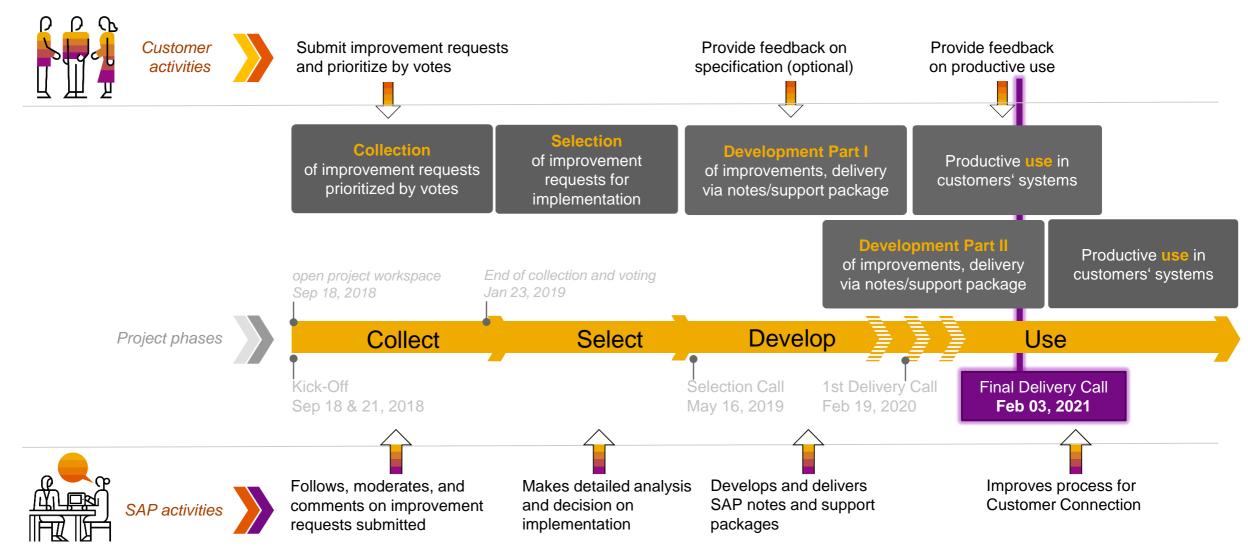
AGENDA




Recap of project timeline and approach



PROJECT TIMELINE – WHERE ARE WE TODAY?




Overview of delivered improvements



KEY FIGURES - DELIVERED IMPROVEMENTS / SOLVED IMPROVEMENT REQUESTS (IR)

Delivered Improvements

Solved Improvement Requests (IR)



SAP GTS Compliance Management



OVERVIEW - DELIVERED SOLUTIONS / SOLVED IMPROVEMENT REQUESTS (IR)



SAP NOTE NO.	SAP NOTE TITLE	IR No.	IR TITLE	Votes
<u>2849320</u>	Add fields 'System Decision' and 'User Decision' for optimized audit trial log	<u>219576</u>	Audit Trail Output - Add SCR and UDR	8
<u>2872867</u>	Exclude inactive employee for SPL screening in SAP GTS	<u>224122</u>	SPL deletion flag for inactive employees	9
<u>2979603</u>	Enhance GTS blocked document email notification process	<u>224877</u>	Enhance GTS blocked document notification process	14
<u>2992348</u>	Usability improvements in display documents transactions	<u>218687</u>	Display existing document report usability improvement	14
		<u>218283</u>	Compliance: Display existing document report usability improvement	8
3004954	Enhance relevant GTS integration error message in S/4	222485	Improved GTS Plug-in Error Messages	29
<u>2975160</u>	Enhance ECC notification/error message for GTS blocked documents	<u>224876</u>	Enhance ECC notification/error message for GTS blocked documents	15

DETAILS – DELIVERED SOLUTIONS / SOLVED IMPROVEMENT REQUESTS

<u>2849320</u>	Add fields 'System Decision'	nd 'User Decision' for optimized audit trial log	<u>219576</u>	Audit Trail Output - Add SCR and UDR	
----------------	------------------------------	--	---------------	--------------------------------------	--

	Please describe your improvement request
Improvement Add fields 'System Decision' and 'User Decision' for optimized audit trial log.	In SPL Audit trails (i.e. /SAPSLL/SPL_AT_BP_LO), when downloaded to excel you are unable to see the SCR (system check result) and UDR (user decision result). This information is needed when analyzing in excel.
Benefit	
The customer now can filter the downloaded optimized audit trail log by the fields 'System Decision' and 'User Decision'.	What is the opportunity/problem the request will address? The problem is once the data is exported from excel there is no way to sort, filter or analyze it.
Delivery	
Implement the attached corrections via SAP note assistant or import relevant support package.	What is the expected benefit? The benefit of having this would greatly reduce the amount of manual work to address this current gap and improve our analytics capability.

DETAILS – DELIVERED SOLUTIONS / SOLVED IMPROVEMENT REQUESTS

2849320 Add fields 'System Decision' and 'User Decision' for optimized audit trial log 219576 Audit Trail Output - Add SCR and UDR

															
			D D 🖵 T 🥝 🗱												
Display Audit Trail for	Business Partner Ad	idresses													
Ð															
Data to Be Screened															
Legal Regulation		to	_												
Check Scenario		to	<u> </u>												
System Decision		to													
User Decision		to	<u></u>												
Reason for Release		to													
Tata and Durin and Destroyed TO															
External Business Partner ID			-												
External Partner Number Logical System Group		to to		- F	7				-						
Bus.Partner Category		to			«		😣 🖸 👘 H	ዘ ዕዕሰብ 🗖	🛠 😏 🗔 [
				Audit Trail for A	ddress Scr	eening for	Business Partr	er							
Business Partner															
Business Partner	178182	to													
Country Key		to	<u> </u>	66 🚅 🖪 📒		= H M	Y. 🚔 🗗								
				Audit Trail of Sanction											
				Ext. BP LS Group	L.Reg. SCF	≀ UDR	Reason for Decision	Comm. Linked Names	Linked Street Names	City	Ctr	Created By	Created On	Changed By	Change
		to			SPLUS			Blue Sky Company 2		Shanghai	CN	MUNICK	27.01.2021 10:34:5	3	
Created On	0				SPLCN			Blue Sky Company 2		Shanghai		REFIOR	15.04.2020 09:17:4		
Created On Created By		to			SPLDE 4			Blue Sky Company 2		Shanghai		REFIOR	15.04.2020 09:17:4		
Created On Created By Changed On		to	└╴└╡└──╱					Blue Sky Company 2		Shanghai	CN	REFIOR	15.04.2020 09:17:4	5	
Created On Created By					SPLUS 4			blue bity company 2		-					
Created On Created By Changed On Changed By		to			SPLUS 4			blue bity company 2							
Created By Changed On		to			SPLUS 4			blac bity company 2							

Exclude inactive employee for SPL screening in SAP GTS

DETAILS – DELIVERED SOLUTIONS / SOLVED IMPROVEMENT REQUESTS

Improvement GTS now sets this kind of 'inactive' employee as 'deleted', and therefore the sanctioned party list screening is not executed for such an employee.	Please describe your improvement request If an employee leaves the company and is set "inactive" in SAP HCM, the deletion flag should be set for this employee in SAP GTS when he is transferred to GTS the next time via Idoc HRMD_ABA.
	· ·

224122

SPL deletion flag for inactive employees

2872867

DETAILS – DELIVERED SOLUTIONS / SOLVED IMPROVEMENT REQUESTS

224877 Enhance GTS blocked document notification process

Improvement

The GTS blocked document notification email is send out only when the document status is changed from released to blocked, and the email now contains blocking reason and list type.

Customer benefit

The existing email notification language is too vague. Additional details in the notification email can help users route the block or determine the action to take without having to go to the document for key details.

Delivery

Implement the attached corrections via SAP note assistant or import relevant support package.

Please describe your improvement request

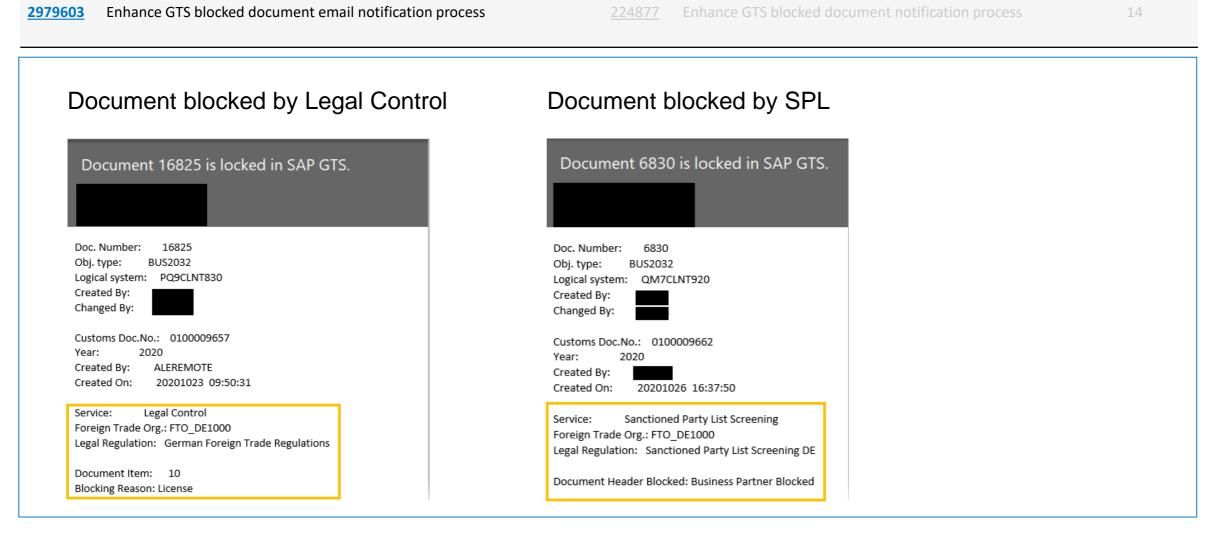
Enhance the blocked document notification email to specifically state the reason for the block and provide the legal regulation(s) that triggered the block.

What is the opportunity/problem the request will address?

The existing email notification language is too vague. Additional details in the notification email can help users route the block or determine the action to take without having to go to the document for key details.

What is the expected benefit?

Enable users to better manage system blocks.



DETAILS – DELIVERED SOLUTIONS / SOLVED IMPROVEMENT REQUESTS

2992348 Usability improvements in display documents transactions	218687Display existing document report usability improvement14218283Compliance: Display existing document report usability improvement8
Improvement In following display documents transactions, add hyperlink in reference number column. It will display the document. Display Blocked Documents Release Blocked Documents Manually Release Blocked Documents In following display documents/payments transactions, double click record, it will display the document. Display Technically Incomplete Documents Display Assigned Documents Display Assigned Documents Display Existing Documents Display Technically Incomplete Payments Display Existing Payments Analyze Reasons for Release Display Released Documents Release Blocked Payments Display Released Documents Customer benefit This will help users open the document more conveniently. Users don't need to select one row then click the 'Display Document' button on the toolbar every time. Delivery Implement the attached corrections via SAP note assistant or import relevant support package.	Please describe your improvement request Display existing document in compliance area, double click on the document will not open the document in display mode. In customs area double click will open the selected document. What is the opportunity/problem the request will address? Consistency in the GTS UX behavior What is the expected benefit? Consistency and easy to review documents from existing documents report

DETAILS - DELIVERED SOLUTIONS / SOLVED IMPROVEMENT REQUESTS

348 Usability improvements in d	isplay documents transactions	 218687 Display existing document report usability improvement 218283 Compliance: Display existing document report usability improvement 	
Transaction /SAPSLI	_/BL_DOCS_EXP	Transaction /SAPSLL/CUOR04_EXP	
Legal Control: Display Blocked Exp	ort Documents	🕑 💦 🐇 🐨 😂 😒 🚔 🖬 🛝 👘 🗊	
		Display Existing Export Documents	
	◧▣◙▯≞▬◧◣ਲ਼◢;▤▣ュ;;		
Blocked Line Items		Reference Number Log.System Obj.Type Number Year Doc. Typ	
Number Year Reference Number 200002060 2020 16686		Item Product Number Net Value Currency Quantity Unit Item	
200002060 2020 <u>16686</u> 100009451 2020 <u>16688</u>	10 FTO_DE1000	0017CLNT920 BUS2032 100009661 2020 EXPORD	
2020	20 FTO_DE1000	5543 QM7CLNT714 BUS2032 100009511 2020 EXPORD	
2020	30 FTO_DE1000	□ 5646 QM7CLNT714 BUS2032 100009513 2020 EXPORD	
200002081 2020 16690	10 FTO_DE1000		
100009460 2020 16691	10 FTO_DE1000	😬 📀 🗔 🗸 🗑 😂 😂 🖀 🗛 🏠 🎝 גې גې 🖓 🐂	
100009488 2020 <u>16705</u>	10 FTO_DE1000	Display Customs Document for Sales Order 5009	
100009493 2020 <u>16710</u>	10 FTO_US3000		
100009498 2020 <u>16715</u>	10 FTO_US3000 🔺 🔷		
100009499 2020 <u>16716</u>	10 FTO_US3000	Document Number 100009661 Year 2020 Doc. Type EXPORD Customs Document (Export) - Sales Document Level	~
100009503 2020 <u>16720</u>	10 FTO_DE1000	Organization Item Overview Partner Vals. Status Addnl Data Administr.	
100009507 2020 <u>16722</u>	10 FTO_DE1000		
100009517 2020 <u>16727</u>	10 FTO_DE1000	Image: Second state of the second s	

DETAILS – DELIVERED SOLUTIONS / SOLVED IMPROVEMENT REQUESTS

<u>3004954</u>	Enhance relevant GTS integration error message in S/4	<u>222485</u>	Improved GTS Plug-in Error Messages	29
<u>2975160</u>	Enhance ECC notification/error message for GTS blocked documents	<u>224876</u>	Enhance ECC notification/error message for GTS blocked documents	15

Improvement

If 'Suppress following on function for subsequent function' is enabled, when creating the outbound delivery, system now displays the specific GTS block type if the preceding sales order is blocked.

Please notice once the mentioned correction instructions in this Note exist in system, re-implement the coding in Note 579357 referring to new proposed sample code.

Customer benefit

Customer can now get a better understanding of the block type and inform the concerned department/team as needed

Delivery

Implement the attached corrections via SAP note assistant or import relevant support package.

Please describe your improvement request

Enhance the ECC GTS block message. Existing messages in ECC when document goes on GTS block are too generic/cryptic for end users. It indicates the type of block but does not state the reason behind the block. It would be helpful if the GTS block alert could provide more details so users can identify what action needs to taken or who to escalate to for block resolution (eg legal regulation, etc)

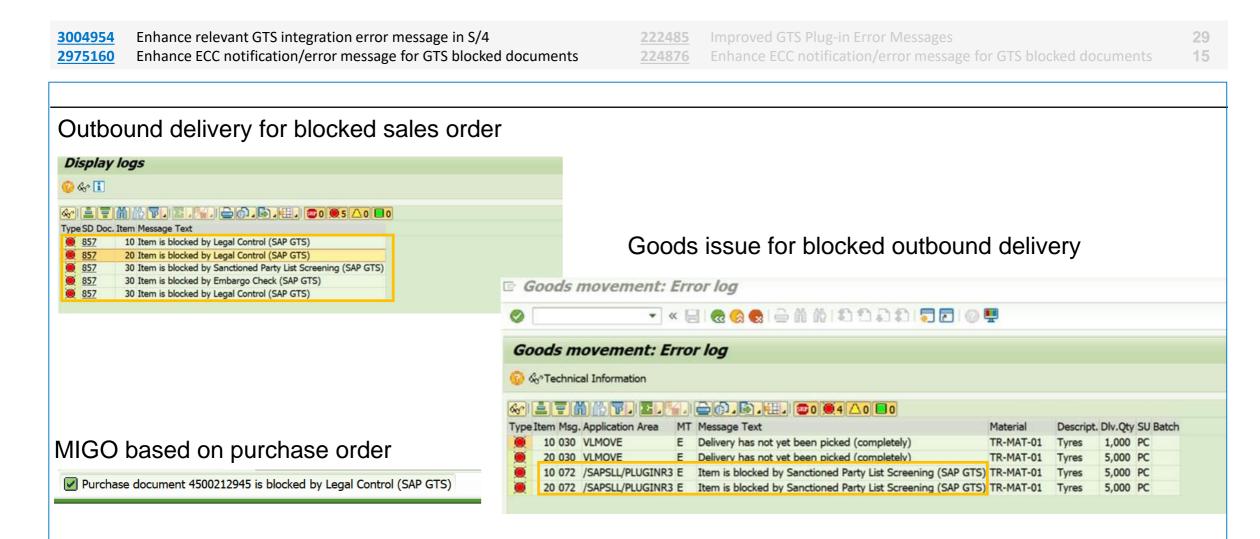
What is the opportunity/problem the request will address?

GTS blocks are not usually handled by a single team or group. So when a user sees a generic GTS block it can be a time consuming process to ensure the information is sent to the correct resources for analysis. The ECC message should specifically state the reason for the block. The functionality should give the users the option to customize/configure the blocked message text based on the type of block.

What is the expected benefit?

Users will be able to increase efficiency and more effectively management of compliance blocks. This is useful as those who receive the block message are generally not responsible for releasing the block, and therefore must be able to effectively identify the cause of the block and who to escalate to.

DETAILS – DELIVERED SOLUTIONS / SOLVED IMPROVEMENT REQUESTS



SAP GTS Customs Management



OVERVIEW - DELIVERED SOLUTIONS / SOLVED IMPROVEMENT REQUESTS (IR)



SAP NOTE NO.	SAP NOTE TITLE	IR No.	IR TITLE	VOTES
<u>2983290</u>	Double-click on partner does not navigate to address change dialog	<u>218066</u>	Double click on partner in customs document shall lead to address change mode	6
<u>3009811</u>	Enhancement of display documents for customs export declarations	<u>223963</u>	Indication in Evaluation (/SAPSLL/CUHD_DOC_EXP) that documents were reversed / not sent	7
<u>3008724</u>	Display import declarations does not show the import date	<u>219109</u>	Addition of Import date (IMDAT) to SAPSLL/CULO_CUS_IMP	4
<u>2896991</u> <u>2868795</u>	US FTZ: Z2Z for goods receipts (composite SAP Note) US FTZ: Zone-to-zone for goods issues	<u>218227</u>	Zone to Zone transfers for US FTZ	3
<u>3014333</u>	New transaction for displaying default data not in area menu	<u>222606</u>	Customs Management Import/Export - Master data - Default data	12
<u>2597489</u>	Actual office of exit not available when monitoring export confirmations	<u>225287</u>	Actual Office of Exit" from Incoming IDOC	7

2983290 Double-click on partner does not navigate to address change dialog 2180	D66 Doubleclick on partner in customs document shall lead to adress 6 change mode
A double-click on a partner in the customs declaration will now navigate to the address change dialog Customer benefit Improvement of user Friendliness Delivery Implement the attached corrections via SAP note assistant or import relevant support Fast	ase describe your improvement request ouble click on the business partner in customs document shall open the pop-up dow for changing the partner address (similar to behavior in sales order document ERP system), instead of opening the business partner master data. at is the opportunity/problem the request will address? rmonization of system behavior in ERP and GTS system. at is the expected benefit? ster changing of business partner addresses in customs documents and brovement of user friendliness.

<u>3009811</u>	Enhancement of display documents for customs export declarations	<u>223963</u>	Indication in Evaluation (/SAPSLL/CUHD_DOC_EXP) that documents 7 were reversed / not sent	
document declaration Custome in reportin Delivery	ator 'No consideration of declaration by authorities' is added in the display onts of customs export declarations. This indicator is set when a customs on has not been registered at customs authorities yet or was cancelled. Propertion or can use this indicator to filter corresponding entries as they are not relevant ngs provided to the customs authorities. Int the attached corrections via SAP note assistant or import relevant support	An indica	escribe your improvement request tor is required in the results list (/SAPSLL/CUHD_DOC_EXP) to indicate he status in the document was canceled or not sent.	

<u>3008724</u>	Display import declarations does not show the import date	219109 Addition of Import date (IMDAT) to SAPSLL/CULO_CUS_IMP4
declaration Custome User can checking Delivery	Anning report 'Display Customs Declarations' to display existing import ons, the import date will be displayed in the result screen. Fr benefit see the import date of all import declarations in the result screen instead of the import date by displaying each import customs declaration. In the attached corrections via SAP note assistant or import relevant support	Please describe your improvement request Add Date of import / Import date (IMDAT) from each declaration onto SAPSLL/CULO_CUS_IMP (Display existing Customs Import Declarations). Currently the screen only lists SAP creation date which cannot be used for cross check purposes. What is the opportunity/problem the request will address? Inability to confirm import date en mass for declarations in a given period. For cross checking to month end SD requirement. What is the expected benefit? Improved compliance

DETAILS – DELIVERED SOLUTIONS / SOLVED IMPROVEMENT REQUESTS

<u>2896991</u>	US FTZ: Z2Z for goods receipts (composite SAP Note)
<u>2868795</u>	US FTZ: Zone-to-zone for goods issues

218227 Zone to Zone transfers for US FTZ

3

SAP Note 2896991:

Improvement

You want to post a goods receipt for duty-paid and duty-unpaid goods that you received through an in-bond transit procedure from one of your supplier's FTZs to your FTZ. You expect to be able to import the zone-to-zone file from your supplier to SAP GTS. Based on this data, the system should create a customs waybill and a zone-to-zone local clearance admission with admission type "Z" (zone-to-zone). The system should then perform the stock postings based on the goods receipt. Optionally, you can create a customs shipment, to send an electronic message with application identifier WP to the U.S. customs server, to confirm the arrival of the in-bond shipment.

SAP Note 2868795:

Improvement

You want to transport duty-paid and duty-unpaid goods from your FTZ to another FTZ of your customer. You expect the system to create an in-bond customs shipment when you create an invoice in the feeder system. In the customs shipment, you can send an electronic message (with the application identifier QP) to the US customs system and, optionally, can print form CBPF 7512. Based on the goods issue, the system should provide a file that contains all relevant inventory data that you can send to your customer.

Delivery

Implement the attached corrections via SAP note assistant or import relevant support package.

Please describe your improvement request

For US FTZ, most companies are going to require both internal and external zone to zone to transfers. This will be a required development to fully enable US FTZ for target customers.

3014333	New transaction for displaying default data not in area menu	222606	Custom

606 Customs Management Import/Export - Master data - Default data 12

Improvement

Following the implementation of SAP Note <u>3013810</u>, you do not see the new transaction in the area menu. This SAP Note makes sure that the new transaction /SAPSLL/DPDATA_DISP for displaying default data rules is displayed on the default data tab in the master data area of Customs Management.

Delivery

Implement the attached corrections via SAP note assistant or import relevant support package.

Please describe your improvement request

At present, there is no transaction to allow users to only display defaulting data. Request is to foresee a t-code for display only. There is no easy way to download the multiple defaulting data elements in a user friendly manner. There is no possibility to grant maintenance access to well defined default data rules

What is the opportunity/problem the request will address?

Allows visibility to end-users to display defaulting data rules without having to grant authorization to maintain the data. Allows authorization to SME's to update only well defined default data rules.

User friendly option to download by Defaulting Procedure and Legal regulation the entries in the rules.

What is the expected benefit?

Work-process improvement; simplicity

2597489 Actual office of exit not available when monitoring export confirmations **225287**

Actual Office of Exit" from Incoming IDOC

Improvement

In the monitoring of export confirmations of the customs declaration, the information about the actual office of exit and its office number are not available.

Implement the correction instructions or import the specified support package. After you have implemented this SAP Note, the "Actual Office of Exit" and "Office Number of the Actual Office of Exit" fields available in the column set of the ALV layout.

Delivery

Implement the attached corrections via SAP note assistant or import relevant support package.

Please describe your improvement request

Enhancement of Customs Declaration Export with partner function "Actual Office of Exit" coming from Incoming IDoc

Current Status:

The Actual Office of Exit ist not available in the Customs Document, although the partnerfunction "Actual Office of Exit" is available and the Incoming IDOC is having this Information.

Requirement:

Provide "Actual Office of Exit "in the Export Declaration document in the existing partnerfunction. For Transparency Reasons, in case of inquires from Auditors and for the planning of Transport Routes. Additionally this Actual Office of Exit should be incorporated in one of the reports of Export Declarations. Detail see attachement

SAP GTS Trade Preference Management



TRADE PREFERENCE MANAGEMENT - DELIVERED SOLUTIONS / SOLVED IMPROVEMENT REQUESTS (IR)

SAP NOTE NO.	SAP NOTE TITLE	IR No.	IR TITLE	VOTES	
NEW 2921074	LTVD monitor: Applying the filter to the reference numbers	<u>223957</u>	LTVD monitoring: Filter applications not possible	7	
NEW 2916446	Preference Protocol - Non-specific message when a component does not originate	<u>218553</u>	P.O. Calculation log - show more information	18	
NEW 2906933	Enhancement of the list display for preference data for the product	<u>222015</u>	Insert layout button with additional selection option for important product data in the GTS product master record	24	
NEW 2921753	Deleting attachments when maintaining Long-Term vendor declarations for vendors	<u>219115</u>	Notification message if uploaded LTVD documents are deleted	5	• •
NEW 2936143	Attachments for manual set preference statements in product master	<u>218548</u>	P.O. Change of Preference Statement in Masterdata	12	
NEW 2937731	Determination log: Selective selection of components and positioning of dividers	<u>224477</u>	Optimize layout for transaction "Preference Determination Log	25	
NEW <u>3007706</u>	Search help for business partner for address does not display a name	222242	Missing Partner name in partner address search feature	5	• •
NEW 3015965	Product-related re-issue of LTVDs	225108	Material based Revoke / Re-Issue LTVD	11	

TRADE PREFERENCE MANAGEMENT - DELIVERED SOLUTIONS / SOLVED IMPROVEMENT REQUESTS (IR)

SAP NOTE NO.	SAP NOTE TITLE	IR No.	IR TITLE	VOTES	
NEW 2904467	Displaying multiple products in product master when navigating from worklists	<u>223966</u>	LTVD call product master with several products	9	
NEW <u>3006138</u>	Plug-In: Retransfer of Configured Materials	<u>224754</u>	Initial Explode Configurable Materials and Transfer to SAP GTS	5	
IN WORK	tbd.	<u>224216</u>	Retrospective reissue of a customer LTVD	21	_
	e from requesting customers – request seems no further details at Customer Influence site	<u>218688</u>	Preference CLTVD and VLTVD Worklist Search Criteria	13	_

DETAILS – DELIVERED SOLUTIONS / SOLVED IMPROVEMENT REQUESTS

<u>2916446</u>	Preference Protocol - Non-specific message when a component does not originate	<u>218553</u>	P.O. Calculation log - show more information	18
has been se determination Customer be Improved roc Delivery The following • Procurem • No aggres componer • Either no or the det • The comp determina	preference determination, the non-specific message "No pr et" is substituted with more specific messages when prefer n cannot determine an originating status for a component.	rence ter (if the luct master in-house) xed origin)	 Please describe your improvement request. Often the information "No preference has been set" appears and we do not kr why? We want to have more details in the calculation log why there is not prefer possible. What is the opportunity/problem the request will address? For all materials with this message, we do manual checks, why this situation occurs. To take action we need to know why. What is the expected benefit? Monitoring of preference calculation is very time consuming and with more details the calculation log we can reduce the effort for this activity. 	ence

DETAILS – DELIVERED SOLUTIONS / SOLVED IMPROVEMENT REQUESTS

291	6446
271	UTTU

Preference Protocol - Non-specific message when a component does not originate

P.O. Calculation log - show more information

18

K SAP		Preference Determination - Loggi	ing
✓ ✓ 🖁	\downarrow^{\otimes} Cancel More \checkmark		
	Logs System Messages		
Product			
Determination From 30.01.2021/1	$60 \checkmark \equiv = 0 0^{+} \lor \vee \Sigma \lor \xi_{\Sigma} \lor \textcircled{P} \blacksquare$	5 ∨ ± ∨ 55 ∨ €8 ●0 ▲184 ■16	
∨ 🗇 GTS-14001	Type LTxt Message Text	Product Component	Specific messages if no preference
> 🗀 GTS-14001	O no origin: No aggregation result available	GTS-14001 GTS-14007	could be set are thrown into the system
> 🗀 GTS-14001	No origin: No aggregation result available	GTS-14010	messages log and
	No origin: No calculation result available	GTS-14011	
> 🗀 GTS-14002	O no origin: No calculation result available O no origin: No aggregation result available	GTS-14012	
> 🗅 GTS-14002		7	
√ [™] GTS-14003	No origin: No aggregation result available	GTS-14013	-
> 🗅 GTS-14003	No origin: No aggregation result available	GTS-14014	
> 🗀 GTS-14003	No origin: No aggregation result available	GTS-14015	
√ [™] GTS-14003X	No origin: No aggregation result available	GTS-14016	further details and follow-up
> 🗅 GTS-14003X	No origin: No aggregation result available	GTS-14018	suggestions are availabe in the long text
> 🗅 GTS-14003X	General preference set	CTS-14019	
	No origin: No aggregation result available	GTS-14020	of the message.
> 🗅 GTS-14004	No origin: No aggregation result available	GTS-14021	
> 🗅 GTS-14004	Origin: No aggregation result available	GTS-14022	
∨ 🗇 GTS-14005	No origin: No aggregation result available	GTS-14023	
> 🗅 GTS-14005	No origin: No aggregation result available	GTS-14024	
> 🗀 GTS-14005	No origin: No aggregation result available	GTS-14025X	
√	O no origin: No aggregation- or calculation result available		

<u>2936143</u>	Attachments for manual set preference statements in product master	<u>218548</u>	P.O. Change of Preference Statement in Masterdata 12
Customer bei Better docum auditability Delivery • Attachmen	hments for manually set preference statements in the proc nefit entation of decisions by business users which leads to imp ts can be managed for manual set preference statements "source" column available, the manually set preference statements	roved	 Please describe your improvement request. During manual maintenance of Preference Statements in products we want to have more documentation, why there is a manual change. So we want to have a note/comment function as a text field including change log of this field. Other possibility is to add an attachment What is the opportunity/problem the request will address? After a manual change of the preference statement it is in GTS not possible to see why there is a manual change. The documentation is current outside of GTS, in a manual way. What is the expected benefit? To have any needed information in GTS and available for the responsible person/group and also for the auditors.

DETAILS – DELIVERED SOLUTIONS / SOLVED IMPROVEMENT REQUESTS

<u>6143</u>	Attachm product	ents for manual set preference statements in <u>218548</u> P.O. Change of Preference Statement in Masterdata master	12
< 54		Edit Products	
Product	Short Text	Product. GTS-14004 Trailer with fire ladder	
GTS-140001	##	When editing Products in the product	
GTS-14001	Fire fighting ve	Basic Data Partner-Specific Data Classification Preference Prices and Values Procurement LTVD I Master	
GTS-14002	Chassis for crai		
GTS-14003	Driving cab (al	Preference Statement from Date/Time 30.01.2021 00:00:00	
GTS-14003X GTS-14003XZ	0Driving cab (in Driving cab (al		
GTS-14003A2	Trailer with fire	Quelle Pref. In Attachment Orig Legal Regulation Valid-From Date Valid To Date CompMethod	
GTS-14005	Power unit	20 Pan-European Agreement (EC/EFTA) 14.12.2020 00:31.12.99990	
GTS-14006	Chassis for crai	20 North American Free Trade Agreement 01.01.2020 00: 31.12.9999 0	
GTS-14007	Vinylpolymer la	40 North American Free Trade Agreement (12.03.2015 00: 31.12.9999 1 attachements can be managed	
GTS-14008	Wheel, tired	40 EU - Swizerland 14.12.2020 00: 31.12.9999 1	
GTS-14009	Cable winch	40 A Rules of origin for Japan with European 14.10.2020 00: 31.12.9999 3	
GTS-14010	Hydraulics	40 A Rules of origin for Japan with European 14.10.2020 00: 31.12.9999 3	
GTS-14011	Fire ladder with	48 🕼 Pan-European Agreement (EC/EFTA) 22.09.2020 00: 31.12.9999 0	
GTS-14012	Diesel engine :	48 🚯 EU - Swizerland 22.09.2020 00: 31.12.9999 0	
GTS-14013	Cooler		
	Clutch	for manual set preference statements.	

DETAILS – DELIVERED SOLUTIONS / SOLVED IMPROVEMENT REQUESTS

6143	Attachm product			manual	set pre	ferei	nce statements in	<u>218548</u>	P.O.	Change	e of Preference Statement in Masterdata	1
< 54	₽	/ 6] 🔶	ිළු Cance	el More `	~			1	Edit Products	" Source " column available in the column set and better displays the source that created the	
Product	Short Text			ere	14004						preference statement.	
GTS-140001	##	Produ	ict	GTS	-14004		Traile	r with fire ladder				
GTS-14001	Fire fighting ve										Dependent of the preference indicator the	
GTS-14002	Chassis for crai	Basic	Data	Partner-	Specific D	Data	Classification Preference Pr	ices and Values	Procurem	nent LTVD	source is (see F1 Help):	
GTS-14003	Driving cab (al										 Preference status set manually 	
GTS-14003X	ODriving cab (ii	Pr	eference			Contract of	0.01.2021 00:00:00				-	
GTS-14003XZ	Driving cab (al	Q			$\chi^+ \nabla \sim$	睱					 Preference determined by aggregation 	
GTS-14004	Trailer with fire		Quelle	e Pref. In	Attachmen	c Orig	Legal Regulation	Valid-From Date	e Valid-To Da	te CompMethod	 Preference determined by calculation 	
GTS-14005	Power unit			20			Pan-European Agreement (EC/EFTA)	14.12.2020 00:	31.12.9999	. 0		
GTS-14006	Chassis for crai			20		•	North American Free Trade Agreement	01.01.2020 00:	31.12.9999	. 0		
GTS-14007	Vinylpolymer la			40			North American Free Trade Agreement	(12.03.2015 00:	31.12.9999	. 1		
GTS-14008	Wheel, tired			40			EU - Swizerland	14.12.2020 00:	31.12.9999	1		
GTS-14009	Cable winch			40			Rules of origin for Japan with European	14.10.2020 00:	31.12.9999	3		
GTS-14010	Hydraulics			40			Rules of origin for Japan with European	14.10.2020 00:	31.12.9999	. 3		
GTS-14011	Fire ladder with		13	48			Pan-European Agreement (EC/EFTA)	22.09.2020 00:	31.12.9999	0		
GTS-14012	Diesel engine :		C8	48	6		EU - Swizerland	22.09.2020 00:	31.12.9999	. 0		
GTS-14013	Cooler											

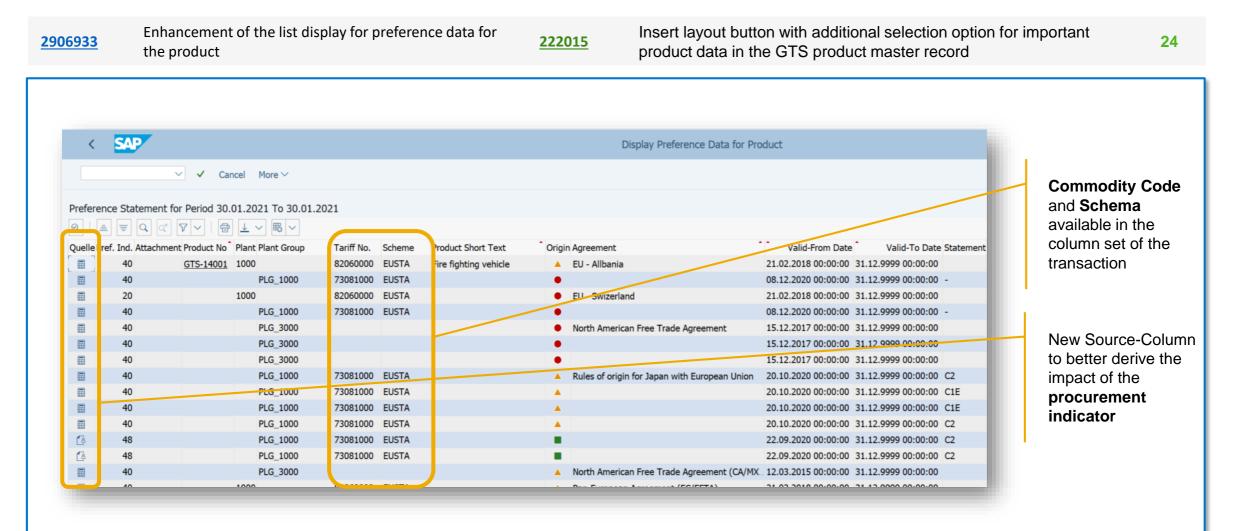
Clutch

GTS-14014

DETAILS – DELIVERED SOLUTIONS / SOLVED IMPROVEMENT REQUESTS

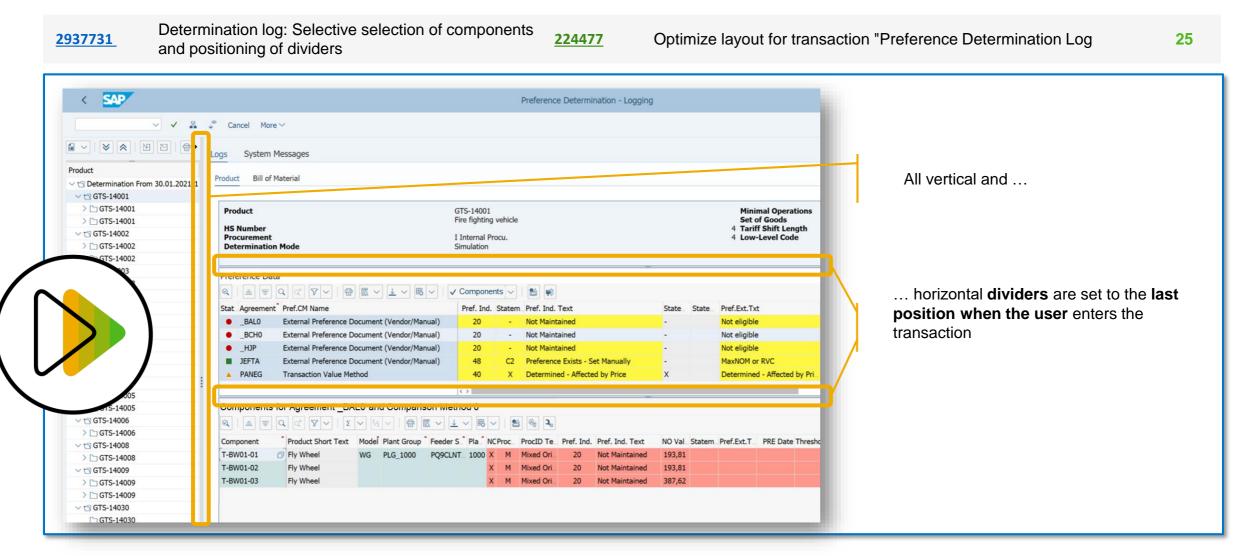
<u>2906933</u>	Enhancement of the list display for preference data for the product	<u>222015</u>	Insert layout button with additional selection option for important 24 product data in the GTS product master record
Customer be Display of the /SAPSLL/PRI Delivery Display of the /SAPSLL/PRI Remark A column for /SAPSLL/PRI time-depend dependent to code may not the past, doc preference sta For audit rea statement wa (depending of	Commodity Code field including the numbering scheme inefit Commodity Code field including the numbering scheme in EFE_DISP Commodity Code field including the numbering scheme in tra EFE_DISP r the procurement indicator was not added: Transaction EFE_DISP displays preference statements. Preference state ent. Therefore, adding a procurement indicator that is not a b a time-dependent list can be misleading. This is because the b be the procurement code as of today during a validity period umented in aggregation and calculation log in regards to a	ments are time- e product that was in specific rence ulation log	 Please describe your improvement request. At present, the possibility of obtaining other central core data, e.g. procurement codes, customs tariff numbers, is missing in the overview list in the GTS product master.[] What is the opportunity/problem the request will address? So far, you have to click on each product individually in order to obtain the information concerned. What is the expected benefit? The display of these data "at a glance" would be very helpful when calling up several products.

DETAILS – DELIVERED SOLUTIONS / SOLVED IMPROVEMENT REQUESTS



Determination log: Selective selection of components 224477 Optimize layout for transaction "Preference Determination Log 2937731 25 and positioning of dividers Please describe your improvement request. Improvement The transaction "Preference Determination – Logging" (/SAPSLL/PRE CAL 404) is In the preference log determination log: really confusing. Many layout settings have to be done manually, before you can display only corresponding components for an agreement & comparison method see all desired information compact on one screen [...] the last positions of horizontal and vertical dividers the user set are used again ٠ [...] Therefore it should be possible to define the layout in the initial screen. The when entering the transaction layout should give the possibility to select (at least) the following: displayed columns **Customer benefit** sequence of columns Improved user experience: Save time, default width per column as filters by agreement and method must not be used to display filter for specific preference zones corresponding components as scrolling to the corresponding components is not necessary What is the opportunity/problem the request will address? anymore **Transaction is confusing** at the moment. It is necessary to adapt the lavout. as the various display areas must not be set before starting to work in the determination log, each time the transaction is called What is the expected benefit? • This would enable the user to see the desired result immediately after the initial Delivery screen, without further adjustments. This would be very time saving. See more details in the SAP note description, section "solution". (Of course all existing filter options and layout adjustments should still be present in the displaying screen). Remark: Display columns, sequence of columns and default with per column can Higher usability and time saving. already be permanently set up with available functions in the ALV

DETAILS – DELIVERED SOLUTIONS / SOLVED IMPROVEMENT REQUESTS

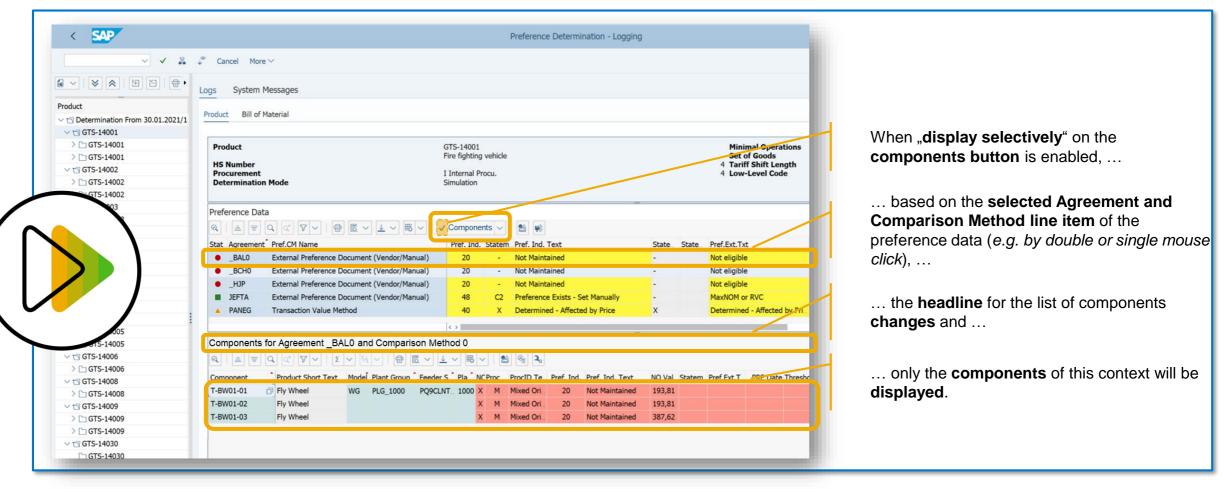


DETAILS – DELIVERED SOLUTIONS / SOLVED IMPROVEMENT REQUESTS

<u>2937731</u>	Determination log: Sele and positioning of divide

Determination log: Selective selection of components and positioning of dividers

Optimize layout for transaction "Preference Determination Log



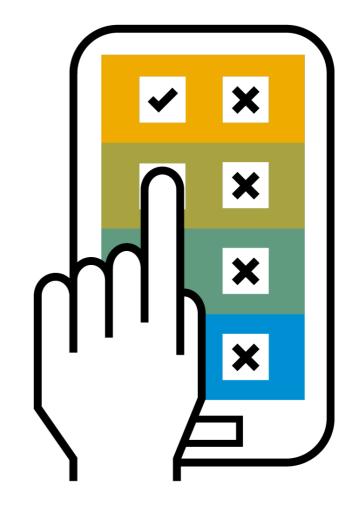
224477

DETAILS – DELIVERED SOLUTIONS / SOLVED IMPROVEMENT REQUESTS

<u>3006138</u>	Plug-In: Retransfer of Configured Materials	<u>224754</u>	Initial Explode Configurable Materials and Transfer to SAP GTS 5
again withou material was example, tra Customer b • Sales ord • Triggering for prefere Delivery In the monito BOMs Again "Transferred	nfigured materials to SAP GTS that have already been tra ut changing the corresponding sales order . In such cases, not usually changed in the sales order itself, but by other me nsactions CS02, CS62, CU02, CU42, CU51, CC01, CC02).	the configured easures (for materials. ousiness user ales orders. Fransfer with the status	 Please describe your improvement request. We need the possibility for "Initial Explode Configurable Materials and Transfer to SAP GTS" without changing the sales order. Sometimes it is necessary to transfer a single BOM for a sales order after it was already calculated. For example after a correction of BOM. The transfer with transaction /SAPSLL/KMATBOM_DIR3 is only possible after changing the sales order to get the item into the worklist of configurable materials. Usually the people who are responsible for preference calculation do not have the authority to change sales orders. [] What is the opportunity/problem the request will address? [] This is so laborious and time consuming. What is the expected benefit? Efficiency and userfriendlyness

<u>3006138</u>	Plug-In: Retransfer of Configured Materials	<u>224754</u>	Initial Explode Configurable Materials and Transfer to SAP GTS	5
< SAP	Preference: Display Worklist c ✓ ✔ 日 ⓒ Cancel More ✓	of Configurable Materials	For sales orders in status "Transferred to SAP GTS" or "Calculated"document in the display worklist of configurable materials in your feeder system	
Document Document Type Sales Document Sales Document I	to in the to		select items of one sales order and	
Reference Worklist Status	01 New		transfer again.	
	02 Ready for Transfer 03 Transferred to SAP GTS 04 Calculated	< SAP	Preference: Display Worklist of Configurable Materials	
_		Doc. No. Appl. Lev. Doc Item Material Descr. W	oc.Type Worklist Status Message text Transfer	
		► 13445 SDOA ZGT 10 P-501 20 P-501	GT1 Transferred to SAP GTS P-501: The data has been created in the SAP GTS system oom Transferred to SAP GTS P-501: The data has been created in the SAP GTS system oom	

SAP GTS Others




3007706 Search help for busines partners for addess does not show name	222242 Missing Partner name in partner adress search feature 5
Improvement The search help for business partners for the address now displays a business partner name. Customer benefit User Experience Delivery Implement the attached corrections via SAP note assistant or import relevant support package.	 Please describe your improvement request. In our opinion, the search function for business partners does not function sufficiently (across all transactions). For example, you can search for partners in transaction /SAPSLL/PRE_VDO_701 using the address, but the search result only displays the partner numbers and the address. When I search for business partners in a city, I get an address list with partner numbers back as a result, but I cannot see at first glance which company is listed. It should be added that the search is case sensitive. So if I search for the city 'köln', I don't get any results. In my eyes this is also not target-oriented. What is the opportunity/problem the request will address? However, according to the usual ERP environment, it is expected that the name of the partner is also displayed in the search results. What is the expected benefit? The resulting benefit from the above mentioned remarks is an identification of the searched business partners, as the search is worthless in the current state. The topic "case sensitive search" would be a general improvement.

3007706 Search help for busines partners for address does not show name

							Search help for business partners …
=		External Business Partner I u	mber (1) 500 Entries found	d		_ ×	
Partner - External N	lumber	Partner - Name Partner - Ado	iress artner for Search	Terms	7	>	
			L		-		
✓ 🗵 Q q⁺ 🗱 [for partner adresses
External Partner Numb	Partn	r Name	Street	House	No. Postl Co	de City	
L	106	Forks Manufacturing GmbH	Heinerstraße 98-100		27563	Hamburg	•
2	107	Electronic Components Distributor	Tower Lane 1082			FOSTER CITY	
3	108	José Fernandez	Via Rioja	1	11111	Mexiko City	
10	109	Dupont de la Rivière	rue des fleuves		75000	Paris	
15	110	Tiedemeier Entsorgung GmbH	Westendstraße		11576	Berlin	
25	111	Metropol	Kronprinsensgade	11	1000	Copenhagen	shows the name of the business partner.
75	112	Meier Logistics GmbH	Industriestrasse	19	11588	Berlin	
100	113	C.E.B. BERLIN	Kolping Str. 15		12001	Berlin	
	a series and	KBB Schwarze Pumpe	Fasanenstr. 8		67210	Frankenthal/ 🕽	
111	114	KDD Schwarze Fullipe					

Missing Partner name in nartner adress search feature

Overview of improvements in development



IMPROVEMENT REQUESTS IN SCOPE FOR DEVELOPMENT*

Solution in Development

Accepted Improvement Requests




*planned only - no commitment

IMPROVEMENT REQUESTS IN SCOPE FOR DEVELOPMENT*



IR No.	IR TITLE	VOTES
<u>224216</u>	Retrospective reissue of a customer LTVD / Rückwirkende Neuausstellung einer Kunden-LLE	20
<u>218899</u>	Total amount of import for eVV and bordereaux not on tax statements (eVV / SCD)	7
<u>223238</u>	Handle Additional ID Codes for Business Partner from ERP to GTS	6

Next Steps



WHAT'S NEXT?



Adopt the <u>new improvements</u> in your productive environment

Follow the improvement requests in development to get informed when they are delivered

SURVEY


Respond to the customer satisfaction survey to help us improve our processes







Overview of improvements delivered in 1st Delivery Call



OVERVIEW - DELIVERED SOLUTIONS / SOLVED IMPROVEMENT REQUESTS (IR)



SAP NOTE NO.	SAP NOTE TITLE	IR No.	IR TITLE	VOTES
<u>2874983</u>	Classification using the worklist: Enhancement and		Improve Mass Classification Upload Functionality	24
	optimization of functional scope	<u>224130</u>	Worklist for classifying products: Add date and free field per item	16
		<u>225114</u>	Enhance Number Set for HTS Classification	5
		<u>225115</u>	Enhance Number Set functionality for ECCN Classification	5
<u>2814918</u>	Enhancement of the mass maintenance for documents	<u>219540</u>	Mass maintenance of multiple attached documents of the same category and type	7
		<u>219438</u>	Mass removal of attached documents on item	1
<u>2858632</u>	LTVD monitor: Button for displaying notes or attachments	<u>222551</u>	LLE-Monitoring: Optimierung Button Anlage/Notiz anzeigen / LTVD: Optimization Button Display Attachm	18
<u>2829239</u>	Column headings for external references in the item overview	<u>218077</u>	Clear description of item columns in customs documents (tab Item Overview)	10
2831295	Retransfer of tariff numbers to feeder system as commodity codes: ABAP Dictionary	<u>221453</u>	Retransfer of Classification to S/4HANA	9
<u>2815874</u>	DE ATLAS 8.9: Support for message group NEE	<u>218669</u>	Add Message type NEE to transfer data from ATLAS tax bills into GTS	7
<u>2826053</u>	SPL General Address Simulation: Introduce reference field for better identification of audit trail records	<u>220085</u>	Reference for SPL General Address -> link to Audit Trail	7

OVERVIEW - DELIVERED SOLUTIONS / SOLVED IMPROVEMENT REQUESTS (IR)



SAP NOTE NO.	SAP NOTE TITLE	IR No.	IR TITLE	VOTES
<u>2861700</u>	Country of partner in LTVD monitor transactions	<u>223865</u>	Partner's country code should be added in monitoring LTVD transactions	7
<u>2875946</u>	LLE dunning: Enhancement of selection and output	<u>223962</u>	LTVD dunning - add new selection criteria	14
<u>2875948</u>	Delimiting multiple manual preference statements in the product master	<u>218474</u>	Trade Pref: Being able to delete several preference status lines at once from product master data	11
<u>2861701</u>	Issue and Re-Issue LTVD: Display the procurement indicator and the last origin determination date	<u>222514</u>	Layout extension at issue LTVD	15

SAP GTS Compliance Management



DETAILS – DELIVERED SOLUTIONS / SOLVED IMPROVEMENT REQUESTS

826053	SPL General Address Simulation: Introduce reference field for better
	identification of audit trail records

220085 Reference for SPL General Address -> link to Audit Trail

Improvement

An input field 'Reference Number' is introduced in selection screen of general address simulation i.e. transaction: /SAPSLL/SPL_CHSS3. User can specify a reference which is persisted with the audit trail record created out of screening. The input field 'Reference Number' is also introduced in selection screen of audit trail of general address i.e. transaction /SAPSLL/SPL_OAT_ADH so user can search for particular audit trail records.

Benefit

With a better referencing of audit trail records created out of general address simulation, the usability is considerably improved.

Delivery

Implement the attached corrections via SAP note assistant or import relevant support package.

Please describe your improvement request

The SPL screening (general address - t-code /SAPSL/SPL_CHSS3) can be executed in combination with the (auto/manual) creation of an audit trail record. Such audit trails are later difficult to find (t-code /SAPSLL/SPL_OAT_ADH), because the only useful selection parameters are creation date and user ID. For better identification a reference field is to be added. This reference should be a value entered by the user and needs to be a selection field in the audit trail transaction.

What is the opportunity/problem the request will address?

A search option for a screened name (name1) would be a great benefit, but might be difficult to handle considering search performance.

What is the expected benefit?

With a better referencing, the usability would be considerably improved.

2826053 SPL General Address Simulation: Introduce reference field for better identification of audit trail records

220085 Reference for SPL General Address -> link to Audit Trai

Transaction /SAPSLL/SPL_OAT_ADH

Transaction /SAPSLL/SPL_CHSS3

(\mathbf{b})				
Legal Regulation	SPLU	S	to	
Reference Number for Gen	F			
Reference Number	Bad Guy?			
Name				
Title			~	
Name	Thomas Mueler			
				1
Search Terms				
Search term 1/2				
Street Address				
Street/House number				
Postal Code/City				
Country	DE	Region		1

()					
Data to Be Screened					
Legal Regulation		to			
System Decision		to	<u></u>		
User Decision		to	<u></u>		
Reason for Release		to	<u></u>		
Reference Number for General Address	\$				
Reference Number	Bad Guy?	to	<u></u>		
Administrative Data					
Created On		to			
Created By		to			
Legal Control Data					
Layout of Output List	Audit Trail f	for Address Screening fo	or General Addresse	c	
	Addit ITali I	for Address Screening re	A General Addresse	5	
	62 🖪 📕	🕄 I 🛋 Ŧ 🖪 🥂 🍸	4 🖶 🕒 4 🗠 4		
		□ 🔄 I 🚊 \Xi 🚹 M 🏹 Inctioned Party List Screening			
		ODR Reason for Comment	Ctr City Streets Linked Nan	nes Ref. No. Created By ueller Bad Guy? MUNICK	Created On 29.01.2020 14:55:5

SAP GTS Customs Management



DETAILS – DELIVERED SOLUTIONS / SOLVED IMPROVEMENT REQUESTS

2814918 Enhancement of the mass maintenance for documents	219540 Mass maintenance of multiple attached documents of the same 7 category and type
	219438 Mass removal of attached documents on item1
Improvement The enhancement of the mass maintenance enables the change or deletion of several document items. The specification of the following fields in the mass maintenance is used to identify the documents: "Category, "Type, "Number". Furthermore, it is possible to use the mass maintenance to create several documents with the same category and type, provided the numbers of the existing documents and the document to be created are different. Customer benefit To change or delete documents at item level, it is no longer necessary to navigate to	Currently it is not possible to add a document to multiple items of the Customs Declaration by mass maintenance, if there is already a document of the same category and type existing on some of the selected items. We are requesting an enhancement that would fill this functionality gap. Example: Document "Category" PDOC - "Type" ZZZ with "Number" 123 already exists on items 1-10. User saves declaration. User tries to add new document "Category" PDOC - "Type" ZZZ with "Number" 456 on items 1-10 by mass maintenance. User saves declaration again, and gets "No changes were made" message. Indeed, the specified document is not added on the selected items
change of delete documents at item level, it is no longer necessary to havigate to ch relevant item and carry out the desired action. The creation of a document using e mass maintenance is possible if a document with the same category and type (but ferent number) exists at item level. elivery plement the correction instructions. Note that manual steps are also required.	Currently it is not possible to mass delete attached documents on items of the GTS Customs / Transit Documents. If the user attaches an incorrect document on multiple items, there are two time-consuming fallbacks available: the user either deletes the existing documents one by one on each item, or in case there are too many items (10s or 100s) affected, cancels and recreates the declaration. We would appreciate if the solution was enhanced with following functionality: User notices that they attached the wrong type of document for multiple items. Currently there is no rescue procedure in these cases, the user needs to remove the documents one by one

2829239 Column headings for external references in the item overview	218077 Clear description of item columns in customs documents (tab 10 Item Overview)
Improvement The columns for reference document items receive meaningful headings in four different lengths, depending on the type of the corresponding reference document. These headings are dynamically adjusted to the current column width. The same applies for the columns of the reference documents. Customer benefit In the item overview of the customs declaration, the columns for reference document items can be clearly assigned to the corresponding reference document category. Delivery Implement the correction instructions. Bear in mind that manual steps are also required.	 Please describe your improvement request. Rename columns named "Item" on Item Overview tab in customs document. Columns shall be named with the document type they are belonging to. e.g. "Outbound Delivery Item", "Sales Order Item", "Transportation Order Item. What is the opportunity/problem the request will address? Several columns containing the information of item number in feeder system documents are named similar on tab "Item Overview" in the customs document. The user is not able to identify to which document (sales order, outbound delivery, etc.) the item number belongs. What is the expected benefit? Reduction of workload by providing a better overview and make investigation easier for the end user.

<u>2829239</u> Column headings for external references in the item overview	218077 Clear description of item columns in customs documents (tab 10 Item Overview)
 Change Customs Declaration - Export / Reexport Change Customs Declaration - Export / Reexport Document Number 1400009503 2019 View Export Declaration (Print) Editing Incompleteness Term Overview Communication Partners Geography Transportation Packaging Data Terms Item Seq.No. BOM ID Reg.of Or. OP Decl. Sales Order Sales Order Outbound Delivery Outbound Delivery 10 100 	

DETAILS – DELIVERED SOLUTIONS / SOLVED IMPROVEMENT REQUESTS

 Solution: The text below describes the activities necessary for using the German IT process ATLAS 8.9 for the message group NEE with SAP GTS 11.0. The message group NEE contains two inbound messages: SRATAX: "Einfuhrabgabenbescheid aus Nacherhebung, Erstattung oder Erlass" or "Tax change assessment for Subsequent raise, Refund or Abatement" SRAREV: "Information zur Stornierung" or "Reversal of a tax change assessment for Subsequent raise, Refund or Abatement" Implement the following SAP Notes: 2804675 - DE ATLAS 8.9: Proxy and transformation for message group NEE 2808168 - Enhancement of category of asset with value 'XML Message without IDoc (Inbound) 2808281 - Update and storage for XML messages without IDoc (E5) 2808823 - Enhancement of existing modules for update and storage of XML messages without IDoc (E5) 28088980 - DE ATLAS 8.9: Enhancement of message log for message group NEE In addition, you have to install the converter mappings contained in SAP Note 1991619 in the BIS 6 system, which must be version V5-5 or later. You can use the report /SAPSLL/SRATAX_LIST to select the messages SRATAX and SRAREV, which are then displayed in a list. The reversal messages are indicated in the "Status" column. You can double-click a line in the list to display the complete message contents Most of the code list values are described in the "Meaning" column. The messages SRATAX and SRAREV can also be displayed in the log book by selecting the corresponding line and choosing "Display". 	Please describe your improvement request Add Message type NEE to transfer data from ATLAS tax bills into GTS What is the opportunity/problem the request will address? German customs authorities expect that from big companies with huge volume and huge correction portion to avoid print outs of corrective tax bills What is the expected benefit? Customs authorities can send back electronic tax bills, data available in GTS for reporting and analysis purposes
--	--

DE ATLAS 8.9: Support for message group NEE

2815874

DETAILS – DELIVERED SOLUTIONS / SOLVED IMPROVEMENT REQUESTS

Import Duty Notice from Post-Clearance Recovery, Refund, Waiver Ð Select Messages Receipt Date from to Import Duty Notice from Post-Clearance Recovery, Refund, Waiver File ID R i 王 **A** Message Number Office Date Time File ID Message Number Office FORI Branch Num Copy Type Description Registration Number Reference Number Status 25.06.2019 13:14:10 0000000140520 SRATAX5863000000140520250619131351 DE005863 DE8999074 0000 В Refund ATS000002350620195863 NEE_Ausgangsfall für Storno Customs Number 25.06.2019 11:14:10 0000000140520 SRATAX5863000000140520250619131351 DE005863 DE8999074 0000 B Refund ATS000002350620195863 NEE Ausgangsfall für Storno Branch Number 25.06.2019 13:15:01 000000140521 SRAREV5863000000140521250619131447 DE005863 DE8999074 0000 ATS000002350620195863 Type of Notice 25.06.2019 11:15:01 000000140521 SRAREV5863000000140521250619131447 DE005863 DE8999074 0000 ATS000002350620195863 × Refund 26.06.2019 09:27:54 0000000140524 SRATAX5863000000140524260619112548 DE005863 DE8999074 0000 B ATS000002370620195863 NEE 13 1 2 Registration Number 26.06.2019 09:28:34 0000000140525 SRAREV5863000000140525260619112825 DE005863 DE8999074 0000 ATS000002370620195863 Reference Number 26.06.2019 09:43:06 0000000140526 SRATAX5863000000140526260619114256 DE005863 DE8999074 0000 D Rejection ATS000002380620195863 NEE 13 2 1 26.06.2019 09:43:37 0000000140527 SRAREV5863000000140527260619114326 DE005863 DE8999074 0000 ATS000002380620195863 09:52:48 0000000140528 SRATAX5863000000140528260619115233 DE005863 DE8999074 0000 Post-Clearance Collection 26.06.2019 26.06.2019 09:53:48 0000000140529 SRAREV5863000000140529260619115329 DE005863 DE8999074 0000 ATS000002390620195863 26.06.2019 11:03:54 0000000140530 SRATAX5863000000140530260619130324 DE005863 DE8999074 0000 1 A Post-Clearance Collection ATS000002400620195863 NEE_13_4_1 11:03:59 Post-Clearance Collection ATS000002400620195863 NEE_13_4_1 26.06.2019 0000000140531 SRATAX5863000000140531260619130324 DE005863 DE8999074 0000 2 A 26.06.2019 11:03:59 0000000140532 SRATAX5863000000140532260619130324 DE005863 DE8999074 0000 3 Α Post-Clearance Collection ATS000002400620195863 NEE_13_4_1 26.06.2019 11:03:54 0000000140533 SRATAX5863000000140533260619130324 DE005863 DE8999074 0000 4 Post-Clearance Collection ATS000002400620195863 NEE_13_4_1 A 26.06.2019 11:04:14 0000000140534 SRATAX5863000000140534260619130324 DE005863 DE8999074 0000 5 A Post-Clearance Collection ATS000002400620195863 NEE_13_4_1 26.06.2019 11:04:09 0000000140535 SRATAX5863000000140535260619130324 DE005863 DE8999074 0000 6 A Post-Clearance Collection ATS000002400620195863 NEE 13 4 1 26.06.2019 11:04:09 0000000140536 SRATAX5863000000140536260619130324 DE005863 DE8999074 0000 7 A Post-Clearance Collection ATS000002400620195863 NEE_13_4_1 26.06.2019 11:04:04 0000000140537 SRATAX5863000000140537260619130324 DE005863 DE8999074 0000 8 A Post-Clearance Collection ATS000002400620195863 NEE_13_4_1 26.06.2019 11:04:04 0000000140538 SRATAX5863000000140538260619130324 DE005863 DE8999074 0000 9 A Post-Clearance Collection ATS000002400620195863 NEE_13_4_1 11:04:24 10 A Post-Clearance Collection ATS000002400620195863 NEE_13_4_1 26.06.2019 0000000140539 SRATAX58630000000140539260619130324 DE005863 DE8999074 0000 26.06.2019 11:04:24 0000000140540 SRATAX5863000000140540260619130324 DE005863 DE8999074 0000 11 A Post-Clearance Collection ATS000002400620195863 NEE 13 4 1 26.06.2019 11:04:20 0000000140541 SRATAX5863000000140541260619130324 DE005863 DE8999074 0000 12 A Post-Clearance Collection ATS000002400620195863 NEE_13_4_1 26.06.2019 11:04:20 0000000140542 SRATAX5863000000140542260619130324 DE005863 DE8999074 0000 13 A Post-Clearance Collection ATS000002400620195863 NEE_13_4_1 0000000140543 SRATAX5863000000140543260619130324 DE005863 DE8999074 0000 26.06.2019 11:04:14 14 A Post-Clearance Collection ATS000002400620195863 NEE 13 4 1 44.04.04 4.00 Death Olasses ATCORDONADACCONTRACTOR NET 40.4

SAP GTS Trade Preference Management



<u>2858632</u>	LTVD monitor: Button for displaying notes or attachments	<u>222551</u>	LLE-Monitoring:
----------------	--	---------------	-----------------

Optimierung Button Anlage/Notiz anzeigen / LTVD: Optimization Button Display Attachm

Improvement

The "Note Exists" and "Attachment Exists" columns will be added to the column set for the result list. In the respective column, an icon will show whether a note or attachment exists. You can then click the icon to display the note or attachment. Note: Notes and attachments are stored for each LTVD. For the monitor, this means that the note icon or attachment icon will be displayed in all lines within an LTVD.

Customer benefit

In the monitor's result list, the user will immediately see whether notes or attachments exist and can also display them immediately by clicking the note or attachment.

Delivery

This SAP Note delivers this improvement. No further settings are required. Both new columns can be added from the column set to the monitor's result list.

Please describe your improvement request.

Documents and/or notes can be deposited directly with an LTVD Number. If the monitoring of a supplier declaration is selected afterwards, it is unfortunately not recognizable at first glance whether something was deposited with this LLE number or not. Only when you proactively click on the relevant button show up the message "No attachment available" appear, for example.

What is the opportunity/problem the request will address?

If no document is stored, the button (Display Attachment) or the button (Display note) should be in color grey. Both buttons currently appear in color, regardless of whether documents/notes are stored or not. This is unfavorable.

What is the expected benefit?

A better optical recognition would contribute to a better handling in the daily business.

LTVD monitor: Button for displaying notes or attachments

	< 5	P	Monitoring of Vendor-Based	Long-Term	Vendor Declarati	on	
				-			_
			✓ ✓ Cancel More ✓				□.
Adr	ninistrativ	ve Unit:	FTO_DE1000 Period 01.01.2020 - 31.12.20)20			
			- / / R 1 Q = = Q (*		∄ ⊥ ~ ₿ ~		
		nt Note I	xt. BP Partner Description		Mode Product No	Prod.Short Text	Agreemt I
	60	FQ :	Forks Manufacturing GmbH / 98999 Hambu	rg DE	100-400	Electronic	_BCH0 I
	63	R		DE			_HJP I
	60	FQ		DE			JEFTA
	63	R		DE			PANEG I
		FQ		DE	100-700	Sheet metal ST37	_HJP I
		R		DE			JEFTA
		FQ		DE			PANEG I
				DE	VD8-0001	Hydraulics	_HJP I
				DE			JEFTA
				DE			PANEG I

222551

LLE-Monitoring: Optimierung Button Anlage/Notiz anzeigen /

2858632

DETAILS – DELIVERED SOLUTIONS / SOLVED IMPROVEMENT REQUESTS

<u>2861700</u>	Country of partner in LTVD monitor transactions	<u>223865</u>	Partner's country code should be added in monitoring LTVD 7 transactions
transactions customer's p settings. Note: The wo Customer bo You can now Delivery	of the partner has been included in the column set for the monitor is for LTVDs and in the worklist for long-term vendor declarations for urpose. The column can be added by the user manually via the layout orklist for vendor-based LTVDs already contains the column.	For both tra partner's co What is the Being able US, differer	<pre>ccribe your improvement request. ansactions /SAPSLL/PRE_VDO_710 and /SAPSLL/PRE_VDI_210, buntry code should be added.</pre> copportunity/problem the request will address? to filter the Worklists based on partner country (ie: for C-LTVD WL in the nt type of form is to be expected for domestic and export customers). cexpected benefit? tion

<u>2861700</u>	Country of partner in	LTVD mo	onito	r transa	actions		22386		tner's count sactions	ry code	e should be ad	ded i	n monitori	ng LTVD	7
< S	AP	Mon	nitoring	of Vendor-	Based Long-Term Vendor De	eclaration	<	SAP			Monitoring of Long	g-Term V	/endor Declaratic	on for Custom	ner's Purpose
	✓ ✓ Cancel More ✓				2			~	✓ Cancel Mo	re 🗸					
Administrat	ive Unit: FTO_DE1000 Period 01.01.2020	- 31.12.2020)				Administ		DE1000 Period 01						
2 2			7 ~	₽ 🕹 ~	₩ ~		2	9 & 0				$\underline{\downarrow}$ \checkmark	顒 ~		
Ext. BP	Partner Description	Partn. Ctry	Mode F	Product No	Product Short Text	Agreemt		Partner Description			L	roduct Sh		_	Description
1000	C.E.B. BERLIN / 12001 Berlin	DE		GTS-14009	Cable winch	PANEG	13001	JEFTA Customer ES	/ E-12345 Barcelona	ES	J_OF_F100 J	_OF_F100) Finished Product	_BCH0	EU - Swizerland
		DE	0	GTS-14025	Driving cab frame (Aluminium) _BCH0				ES ES				_HJP	Rules of origin for Ja
		DE				_HJP				ES	_			JEFTA	
		DE		< 5	AP		Display Work	ist: Long-Term V	endor Declaration		mer's Durnose				
		DE						ist. Long-Term v		TOT CUSIO	mer s Fulpose			PANEG	Pan-European Agree
1003	Gusswerk US / HARBOR CITY CA 70456	US			✓ ✓ Cancel	More 🗸									
		US			N								inished Product	_HJP	Rules of origin for Ja
		US	A	dministrat	。 ive unit FTO_DE1000 / time	period starting at	01.01.2019								
		US US												JEFTA	
		US		Ext. BP	Partner Description			^P roduct Number	Product Short Tex	/ +	Reference Number	Item	inished Product	BCH0	EU - Swizerland
				10003	Feuerwehr Tuning AG / CH	-3005 Bern	CH	GTS-30001	Ball bearing			Item			
				10005	Schnelle Feuerwehr / 8055		AT	100-200	Fly wheel		20191103-123456789	0 10		JEFTA	
							AT		,		20191103-123456789				
				13001	JEFTA Customer ES / E-12	345 Barcelona	ES)_OF_F100	J_OF_F100 Finish	ed Product		10			
							ES				90038722	10			
]			ES				90038722	10			
				13002	JEFTA Customer JP / TOKY	0 123-4567	JP	100-400	Electronic		90038935	10			
]			JP				90038935	10			
							JP				90038935	10			

2875946 LLE dunning: Enhancement of selection and output	223962LTVD dunning - add new selection criteria14	ł
Improvement In the selection screen for dunning long-term vendor declarations (transaction name: /SAPSLL/PRE_VDI_102), the parameters number of the LLE / year, date of the request or last dunning date and request/reminder indicator are now available. In addition, the fields Date of request/last dunning and request/reminder indicator are now also available in the ALV output list in the field catalog. Customer benefit These enhancements allow the user a better overview when dunning long-term supplier declarations. Delivery Implement the attached correction instructions.	Please describe your improvement request. Transaction /SAPSLL/PRE_VDI_102 is to be enhanced by the following selection criteria: • Creation date • LTVD no. • Dunning level	

2875946 LLE dunning: Enhance	ement of selection	on and outp	ut		223962 LT\	/D dunning - add r	new selection	criteria	
< SAP			Langzeitlieferan	tene	rklärungen mahnen				
✓ ✓ □	🕒 Abbrechen	Mehr \sim		ſ	< SAP		l	LE mahnen durch Forei	gn Trade Orga
Selektionsdaten				[~	✓	n Simulationsmodu	s Abbrechen Mehr 🗸	
				Ŀ					
Verwaltungseinheit	FTO_DE1000	FTO GERMA	NY / 69190 Walldorf				@ ⊻ ~ ₼		_
					LLE-Nr	Jahr Ext. Partnernr.	Produktnummer	Anf./Mahn. Letz. Mahn	Nächste Ma Pr
Lieferant/Produkt					100020000000004554	2019 <u>1095</u>	<u>GTS 001</u>	20.12.2019	1
Externe Partnernummer		bis				2019	GTS GLS 01	20.12.2019	1
Produktnummer		bis			100020000000004431	2019	<u>GTS-TR-02</u>	1 07.11.2019	2
					100020000000004554	2019	GTS-ZL-01	20.12.2019	1
Lieferantenerklärung						2019	ZMK-FTZ-COMP1	20.12.2019	1
Selektion mit Gültigkeit ab	01.01.2020				100020000000004565	2020 <u>1100</u>	<u>3</u>	21.01.2020	1
Nummer der LLE / Jahr			/			2020	<u>3618</u>	21.01.2020	1
Datum der Anforderung/Mahnung	l lo	bis			100020000000004545	2019	<u>GTS 001</u>		1
Anford./Mahnkennzeichen		bis		1	100020000000004565	2020	<u>GTS BS 08</u>	21.01.2020	1
Amord./Mannkennzeichen		DIS			100020000000004550	2019	GTS GLS 01	05.12.2019	1
					100020000000004565	2020	GTS-DY-03	21.01.2020	1
					100020000000004550	2019	GTS-RF-FTZ-001	05.12.2019	1
					100020000000004416	2019 <u>MK VEN WDA</u>	<u>GTS-TR-01</u>	2 08.11.2019	3

2875948 Delimit multiple manual preference statements in the product master	218474 Trade Pref: Being able to delete several preference status lines at once from product master data 11
Improvement In the product master, several manual preference statements (comparison method = 0) can now be selected and delimited within the view "Current View". As previously in individual processing, the validity of the manual preference statement ends at the end of the current day.	Please describe your improvement request. It is now able to add preferential status for all existing agreement at once in the product master data. It is possible to select several lines from the preference tab but it is not possible to delete them (or update them) at once.
Customer benefit This allows manual preference statements to be processed more efficiently. Delivery Implement the attached correction instructions.	 What is the opportunity/problem the request will address? We still need to delete them manually one by one. What is the expected benefit? Efficiency and userfriendlyness

<u>2875948</u>	Delimiting multiple manual p	refe	ren	ce statements in	· · · · · · · · · · · · · · · · · · ·	Trade Pref: Being once from produc		several preference status lines at	11
		<	S	AP.		Edit Products	S		
				~ (日 🌮 Cancel More 〜				
	Prod	duct		GTS-14009	Cable w	inch			
	Bas	sic Da	ata	Partner-Specific Da	ata Classification <u>Preference</u> Price	es and Values Proc	curement LTVI		
		Prefer	ence	Statement from Date/T	ime 03.02.2020 00:00:00				
		୍	Ē						
		Or	rigin S	Statement Agreement	Comparison Model	Valid-From Date	Valid-To Date		
				PANEG	Transaction Value Method	21.02.2018 00:00:00 3	31.12.9999 00:00:		
		4		PANEG	Transaction Value Method	21.06.2018 00:00:00 3	31.12.9999 00:00:		
				PANEG	Transaction Value Method	21.06.2018 00:00:00 3	31.12.9999 00:00:		
			\	K PANEG	Transaction Value Method	04.09.2019 00:00:00 3	31.12.9999 00:00:		
		✓		K _BCH0	External Preference Document (Vendor/Manual)	27.05.2019 00:00:00 3	31.12.9999 00:00:		
			A >	C _BCH0	Transaction Value Method	04.09.2019 00:00:00 3	31.12.9999 00:00:		
			•	N/E _DNAF	Transaction Value Method	01.01.2019 00:00:00 3	31.12.9999 00:00:		
			•	N/E _DNAF	Net Cost Method	01.01.2019 00:00:00 3	31.12.9999 00:00:		
			E	BDNAF	Tariff Shift	01.01.2019 00:00:00 3	31.12.9999 00:00:		
		 ✓ 	• E	B _DNAF	External Preference Document (Vendor/Manual)	29.01.2020 00:00:00 3	31.12.2020 00:00:		
				С2 _НЈР	Transaction Value Method	04.09.2019 00:00:00 3	31.12.9999 00:00:		
		_							

<u>2861701</u>

Issue and Re-Issue LTVD: Display the procurement indicator and the last origin determination date

222514 Layout extension at issue LTVD

15

Improvement

In both the transaction **Issue Vendor Declarat**ion (transaction name /SAPSLL/PRE_VDO_701) and **Reissue Vendor Declaration** (transaction name /SAPSLL/PRE_VDO_702), the two **fields Procurement Indicator and Last Preferential Date of Origin Determination** are available in the layout of the display.

Customer benefit

These two fields are now visible to the user without additional navigation into the product master and simplifies the issuing and reissuing of long-term vendor declarations.

Delivery

Implement the attached correction instructions.

Please describe your improvement request.

If a vendor declaration to a customer is to be created, the corresponding worklist for the selected business partner is displayed before "Issue and Print". Before the declaration is finally printed and sent to the customer, this display is the "last checking look", so to speak, for the preference statement for the related/selected product numbers. The decisive factor for preference consideration is, among other things:

- a) (a) the GTS procurement mark; and
- b) (b) (for in-house production): when the product was last preferentially calculated

However, this information is not available in the layout selection. Instead, each product would have to be selected individually in order to access this information via the product master.

What is the opportunity/problem the request will address?

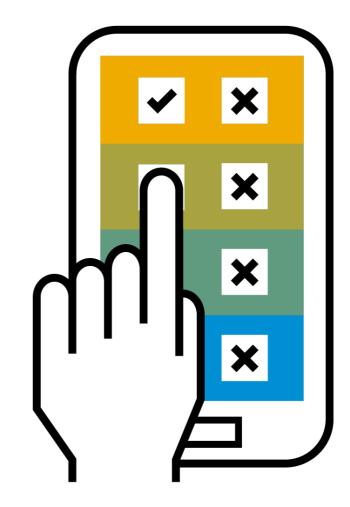
For this reason, it would be extremely useful to include the above-mentioned fields from the GTS product master in the layout of the long-term supplier's declaration worklist / transaction /SAPSLL/PRE_VDO_701.

What is the expected benefit?

This would lead to a significant improvement / relief in day-to-day business.

Cilligkeitszeitraum von 01.01.2020 bis 31.12.2020 Cilligkeitszeitraum von 01.01.2020 bis 31.12.2020 Cilligkeitszeitraum von 01.01.2020 bis 31.12.2020 Ezeichnung Partner Partnerl. Produktnummer Auto Klement / 81737 München DE GSUP Lieferantenerklärungen neu ausstellen durch FTO_DE1000 V Neu Ausstellen im Simulationsmodus Abbrechen Mehr Schrtag 03.02.2020 Status Ext. Bezichnung Partner Produktnummer Ursprung Präf.Best. Bes.Kennz. Präf.							<	SAP			Lieferar	ntenerklä	irungen a	usstellen durch FT(
Bezeichnung Partner Partnerl Partnerl Partnerl Abkommen Vrsprug Bes.Kenz. Pris.Bes.Kenz. Pris.B									🗳 Ausstelle	n im Simulationsmo			-	
Bezeichnung Partner Partnerl Produktnummer Abkommen Ursprus Beskenzz, Präf.Bestimmung Auto Klement / 81737 München DE GTS-14002 _BCH0 I 22.05.2019 Lieferantenerklärungen neu zusstellen durch FTO_DE1000 I 22.06.2019 I 24.06.2019 V Neu Ausstellen in Simulationsmutus Abbrechen Mehr Kerner Bezeichnung Partner Bezeichnung I 22.01.2020 Kitchtag 03.02.2020 I I I 22.01.2020 I I 22.01.2020 Liste Ext. Bezeichnung Partner Produktnummer Ursprug Präf.Best. Bes.Kennz. bkommen Beschreibung I 22.01.2020 Liste Ext. Bezeichnung Partner Produktnummer Ursprug Präf.Best. Bes.Kennz. bkommen Beschreibung I 28.01.2020 Liste Ext. Bezeichnung Partner Produktnummer Vrsprug Präf.Best. Bes.Kennz. bkommen Beschreibung I 28.01.2020 Liste Ext. Bezeichnung Partner Produktnummer Vrsprug Präf.Best. Bes.Kennz. bkommen Beschreibung I 24.06.2019							Gültigk	eitszeitraum von 01.01.202	20 bis 31.1	2.2020				
Auto Klement / 81737 München DE GTS-14002 BCH0 I 22.05.2019 I 24.06.2019 JEFTA I 24.06.2019 I 34.06 I 24.06.2019 I I 24.06.2019 I AUKG I I 24.06.2019 I I 24.01.2020 I I 24.01.2020 I I 24.01.2020 I I 24.01.2020 I I 24.06.2019 <th></th> <th></th> <th></th> <th></th> <th></th> <th></th> <th>2</th> <th></th> <th></th> <th>7 ∨ ि ⊥ `</th> <th>< ₩ <</th> <th></th> <th></th> <th></th>							2			7 ∨ ि ⊥ `	< ₩ <			
Ideferantenerklärungen neu usstellen durch FTO_DE1000 JEFTA I 24.06.2019 PANEG I 22.01.2020 PANEG I 28.05.2019 PANEG I 24.06.2019 PANEG I <td< th=""><th></th><th></th><th></th><th></th><th></th><th></th><th>Bezeich</th><th>nung Partner 🖑</th><th>Partnerl</th><th>Produktnummer</th><th>Abkommen</th><th>Ursprung</th><th>Bes.Kenn</th><th>z. Präf.Bestimmung</th></td<>							Bezeich	nung Partner 🖑	Partnerl	Produktnummer	Abkommen	Ursprung	Bes.Kenn	z. Präf.Bestimmung
Iteferantenerklärungen neu ausstellen durch FTO_DE1000 JEFTA I 02.06.2019 PANEG I 24.06.2019 PANEG E 22.01.2020 Itefantenerklärungen wehr I 02.06.2019 PANEG I 24.06.2019 PANEG I 22.01.2020 Itefantenerklärungen wehr Itefantenerklärungen wehr Itefantenerklärungen wehr Itefantenerklärungen wehr Itefantenerklärunge							Auto Kle	ement / 81737 München	DE	GTS-14002	_BCH0		I	22.05.2019
PANEG I 24.06.2019 In the second									DE		_HJP		I	24.06.2019
Image: Sev Ausstellen im Simulations odus Abbrechen Mehrvicht SAV_FERT_1 BCH0 E 22.01.2020 Image: Sev Ausstellen im Simulations odus Abbrechen Mehrvicht HJP E 22.01.2020 Image: Sev Ausstellen im Simulations odus Abbrechen Mehrvicht HJP E 22.01.2020 Image: Sev Ausstellen im Simulations odus Abbrechen Mehrvicht HJP E 22.01.2020 Image: Sev Ausstellen im Simulations odus Abbrechen Mehrvicht Image: Sev Ausstellen Mehrvicht Ausstell	<	SAP		L	ieferantener	klärungen neu	u aussteller	n durch FTO_DE1000			JEFTA	•	I	02.06.2019
Image: SAV_FERT_I BCHO Image: SAV_FERT_I BCHO Image: SAV_FERT_I BCHO Image: SAV_FERT_I BCHO Image: SAV_FERT_I Image: SAV_FERT_I <td></td> <td></td> <td>~</td> <td></td> <td></td> <td></td> <td></td> <td></td> <td></td> <td></td> <td>PANEG</td> <td>•</td> <td>I</td> <td>24.06.2019</td>			~								PANEG	•	I	24.06.2019
Lichtag 03.02.2020 JEFTA E 22.01.2020 Lichtag 03.02.2020 Fille		✓ ✓ ⁶	S Neu Ausstellen im Si	mulationsm	odus Abbre	chen Mehr∨				rs_av_fert_1	_BCH0		E	22.01.2020
Image: Service of the second seco											_HJP		E	22.01.2020
tatus Ext. Bezeichnung Partner Produktnummer Ursprung Präf.Best. Bes.Kennz. Abkommen Beschreibung IS-14001 _BCH0 I 28.05.2019 1 Nelson Tax & Associates GTS_AV_FERT_1 I 22.01.2020 E BCH0 EG - Schweiz _HJP I 24.06.2019 I 22.01.2020 E HJP I 24.06.2019				. — —							JEFTA		Е	22.01.2020
1 Nelson Tax & Associates GTS_AV_FERT_1 ■ 22.01.2020 E _BCH0 EG - Schweiz _HJP ■ I 24.06.2019 □ 22.01.2020 E _HJP ■ I 24.06.2019	<u>ا</u> الا		\equiv Q Q ⁺ ∇ \checkmark	ि ₹							PANEG		E	22.01.2020
Description 22.01.2020 E HJP HJP	tatus Ext.	Bezeichnung Partner	Produktnummer	Ursprung	Präf.Best.	Bes.Kennz.	Abkommen	Beschreibung		FS-14001	_BCH0	•	I	28.05.2019
	C) 1	Nelson Tax & Associate	s GTS_AV_FERT_1	•	22.01.2020	E	_BCH0	EG - Schweiz			_НЈР	•	I	24.06.2019
🔁 22.01.2020 E JEFTA EU-Japan-Abkommen	C,				22.01.2020	E	_HJP							
	0				22.01.2020	E	. <mark>IEFTA</mark>	EU-Japan-Abkommen						

SAP GTS Classification



DETAILS – DELIVERED SOLUTIONS / SOLVED IMPROVEMENT REQUESTS

2874983 Classification using the worklist: Enhancement and optimization of functional scope	219284Improve Mass Classification Upload Functionality24224130Worklist for classifying products: Add date and free field per item16225114Enhance Number Set for HTS Classification5225115Enhance Number Set functionality for ECCN Classification5
Improvement The implementation of this SAP Note enhances the functional scope of the following transactions: • /SAPSLL/PR_CLWB_CUS • /SAPSLL/PR_CLWB_001 • /SAPSLL/PR_CLWB_002 Customer benefit Depending on the number of products to be processed, the maintenance effort is reduced considerably. Delivery Implement the correction instructions in accordance with the manual pre-implementation steps and manual post-implementation steps after you have implemented the following SAP Notes: • 2864905 - Asset management in product master: ABAP Dictionary • 2864906 - Asset management in product master: Enhancement of object layer • 2866829 - Asset management in product master: Enhancement of product maintenance • 2869430 - No display of change documents for attachments to product master	Provide enhanced ability to mass classify products by adding ability to enter "Remarks on Classification Decision"; Increase max size of Remarks field to 500 characters; Adding the ability to attach files; Allowing mass/bulk upload of notes or binding ruling numbers for backup when performing mass classification In the worklist for classifying products (/SAPSLL/PR_CLWB_CUS) it is not obvious when this item was edited in GTS and therefore when it became relevant for the worklist. For a better handling it should be evident at which date the item became relevant for the worklist. Furthermore there should be an additional free field for own comments (e.g. "Item already checked, classification not possible yet, because of missing data") Enable the ability to add Remarks on Classification Decision and Attachments to Number Set functionality. This should be enabled when classifying a single product or when using the Assign Number Set to Several Products transaction. When assigning a number set, all country HTS codes should be selected by default. User shall have the ability to un-select the HTS codes they do not wish to assign Add Grouping Code, Peculiarity Code, Remarks on Classification Decision, Attachments to Classification to Number Set functionality for ECCN assignment

DETAILS – DELIVERED SOLUTIONS / SOLVED IMPROVEMENT REQUESTS

<u>2874983</u>	Classification using the worklist: Enhancement and optimization of
	functional scope

219284	Improve Mass Classification Upload Functionality	24
<u>224130</u>	Worklist for classifying products: Add date and free field per item	16
<u>225114</u>	Enhance Number Set for HTS Classification	5
<u>225115</u>	Enhance Number Set functionality for ECCN Classification	5

1. Worklist extended with product creation date

Bereich Tarifierung Stichtag 03.02.2020 Zolltarifsys. Import Elektronischer Zolltarif DE vom Bund		ı Bundesanzeiger	Gesetzl. Grundlag Import/Export	e ATLAS - Zollabwicklung - Deutschland (ATLAS) 1 - Import/Eingang			
			▖▓▓▖▖	🗎 💽 , 🖽 ,			
	kte zur Tarifierung						
	tus Gruppe log. S. PS9CI NT600	Produkt 116	nr. Beschreibung		iltig ab Gültig bis Zolproduktstatus In SAP GTS bearbeitet	Materialart Text Materialart Beschaffungsart Text Beschaffungsa	
0	PS9CLN1600 PS9CLNT600	116	BVT 116 DE NZJ 117 DE	***	In SAP GTS bearbeitet		01.11.20
	PS9CLNT600 PS9CLNT600	117	VHS 118 DE	X 00	In SAP GTS bearbeitet		01.11.20
	PS9CLN1600 PS9CLNT600	118	PNN 119 DE	X 00	In SAP GTS bearbeitet		01.11.20
8	PS9CLN1600 PS9CLN1600	119	0ZX 128 DE	X 00	In SAP GTS bearbeitet		01.11.20
	PS9CLNT600 PS9CLNT600	128	Q2X 128 DE CHO 129 DE	X 00	In SAP GIS bearbeitet		01.11.20
8	PS9CLNT600	129	YIR 130 DE	X 00	In SAP GTS bearbeitet		01.11.20
	PS9CLNT600 PS9CLNT600	130	VIR 130 DE UIB 131 DE	X 00	In SAP GTS bearbeitet		01.11.20
8	PS9CLN1600 PS9CI NT600	131	018 131 DE PY1 157 DE	¥00	In SAP GTS bearbeitet		01.11.20
	PS9CLNT600 PS9CLNT600	15/	CHQ 158 DE	X 00	In SAP GIS bearbeitet		01.11.20
8	PS9CLNT600 PS9CLNT600	158	LGF 159 DE	X 00	Neu		01.11.20
8	PS9CLN1600 PS9CLN1600	159	LGF 159 DE DLZ 160 DE	X 00	Neu		01.11.20
8	PS9CLN1600 PS9CI NT600	160		X 00	Neu		01.11.20
8	PS9CLN1600 PS9CI NT600	165	AMQ 164 DE XOH 165 DE	X 00	Neu		01.11.20
8		165)			
8	PS9CLNT600		CWY 166 DE	X 00	Neu		01.11.20
8	PS9CLNT600	167	ILR 167 DE YME 168 DE	X 00	Neu		01.11.20
8	PS9CLNT600	168		X 00	Neu		
8	PS9CLNT600	169	LEE 169 DE)	Neu		01.11.20
8	PS9CLNT600	170	VJL 170 DE)	Neu		01.11.20
8	PS9CLNT600	171	OCW 171 DE	X 00	Neu		01.11.20
8	PS9CLNT600	172	ZTH 172 DE	X 00	Neu		01.11.20
8	PS9CLNT600	173	UXS 173 DE	X 00	Neu		01.11.20
8	PS9CLNT600	174	MQA 174 DE)	Neu		01.11.20
8	PS9CLNT600	175	RKG 175 DE	X 00	Neu		01.11.20
8	PS9CLNT600	176	JRV 176 DE)(00	Neu		01.11.20
8	PS9CLNT600	177	WCK 177 DE	X 00	Neu		01.11.20
8	PS9CLNT600	178	HOW 178 DE)	Neu		01.11.20
8	PS9CLNT600	179	NCW 179 DE	X	Neu		01.11.20
	PS9CLNT600	180	LPR 180 DE	X 00	In SAP GTS bearbeitet		01.11.20
8	PS9CLNT600 PS9CLNT600	181	EEC 181 DE GKD 182 DE	X	In SAP GTS bearbeitet In SAP GTS bearbeitet		01.11.20

2. Mass classification extended with new attributes

Nummernschema	DEEZT_BA Elektronischer Zolltarif DE vom Bundesanzeiger	
Länderschlüssel	DE	
Importcodenummer	01013000000	
Gültigkeitszeitraum	03.02.2020 🗇 01.01.4000 🗇	
Endverwendung	•	
Nummer der vZTA	12345 Gültig von 03.02.2020 bis 03.02.2021	
-		nax. 500 Zeichen
some remark - now up :	O OOO Clanarrea	
Anlagen zur Tarifierung / I	Kassifizierung	
D E		
B Dateiname	Angelegt am Angelegt von Anlagenebene	
Tarifierungsanlage01	03.02.2020 17:51:42 BEUNINGS Tarifierung	
Zusatzcodes zur Tarifnum		
jaktiv/zusatzcode Beschre	bung Zusatzcode (Maßnahme (Maßnahmenbeschrebung (Geo-ID) (Beschrebung Geo-ID) (Maß.Schema	
Zollsatzbedingungen zur 1	arifnummer	
aktiv Gültig bis	ZolSaBed Bezeichnung	
	DTC301084 ZOLLSATZBEDINGUNG - ART. 301084 - GOODCOMPANY	
	DTC260110 ZOLLSATZBEDINGUNG - ART. 260110 - BADCOMPANY	

DETAILS – DELIVERED SOLUTIONS / SOLVED IMPROVEMENT REQUESTS

<u>2874983</u>	Classification using the worklist: Enhancement and optimization of	<u>219284</u>	Improve Mass Classification Upload Function
	functional scope	<u>224130</u>	Worklist for classifying products: Add date an
		225117	Enhance Number Set for HTS Classification

225114Enhance Number Set for HTS Classification225115Enhance Number Set functionality for ECCN Classification

3. Changes are distributed to each product

alinformationen						
Status			D 7			
Nummer						
Tarifierungszeitrau	um 03.	02.2020 - 01.01.4000	Endverwendun	g	•	
Importcodenumn	ner 010	13000000	M 🖬 🛛			
Gültigkeitszeitraur	n 01.	01.2012 - 01.01.4000		-		
Besondere Ma						
Maßnahi Zusatzco		, 109, 142, 410, 710, 715,	/22, /50			
Zusatzco Zollsatzbedir		e 301084				
	Tarifierungsentsche				max, 500 Z	aichan
-	now up to 500 char	-			max. 500 2	ekitett
Verbindliche Zolita	rifauskunft (vZTA)					
Verbindliche Zollta Nummer der vZ			Gültig bis	03.02.2021	*	
			Gültig bis	03.02.2021	2	
Nummer der vZ	FA 12345		Gültig bis	03.02.2021	\$	
Nummer der vZ	FA 12345		Gültig bis	03.02.2021	2	
Nummer der vZ ⁻ Anlagen zur Tarifi	FA 12345		Angelegt von	03.02.2021	B Dateign	öße

4. Change Documents created accordingly (also for attachements)

Änderun	gsbeleg	e anz	eigen				
9 🛓 Ŧ	🛛 I 🎟 🗧	I 🖷					
	Uhrzeit *	Aktion	Beschreibung	Objekt-ID	alter Wert	neuer Wert	Benutzername
22.04.2016	12:34:47	5	Ausfuhrlistennummer	DEALN		2A005 (22.04.2016-30.12.9999)	REISSFELDERP
19.01.2017	14:11:31	5	Beschaffungskennz			E	ALEREMOTE
		Eo	Beschaffungskennz	WG - PLG_3		E	ALEREMOTE
201202010	10.21.07	~	·				
03.02.2020	18:02:41	5	Anlagen			tarifierungsanlage01013000000	BEUNINGS
		Bo	Importcodenummer	DEEZT_BA		01013000000 (03.02.2020-01	BEUNINGS
		Eo	Verbindliche Zolltarif			12345 (03.02.2020-03.02.2021)	BEUNINGS
		Б	Zollsatzbedingung	01013000000		DTC301084	BEUNINGS

5. When using number sets, you can also propagate remarks, attachments and additional codes

e	Num	mernset zuo	rdnen						
	Refe	nmernset erenzschema erenznummer	ZMS_04 DEEZT_BA 0101300000		ischer Zolltari	f DE vom Bunde	esanzeiger		
$\left(\right)$	Umfang der Datenübernahme steuern Ø/Anmerkungen übernehmen Ø/Anlagen übernehmen Ø/Zusatzcodes übernehmen								
					. 🕒 🎟				
	屘		SchemaArt Lan	id Nummer	Text	Gültig ab	Gültig bis		
		EUSTA_02	102	01013000	Esel, lebend	01.01.2012	01.01.4000		
		DEALN	002	14001	Codwa W/a	01 01 1000	20 12 0000		

03.02.2012 30.12.9999

0101300000

US_HTS_CI 101

24

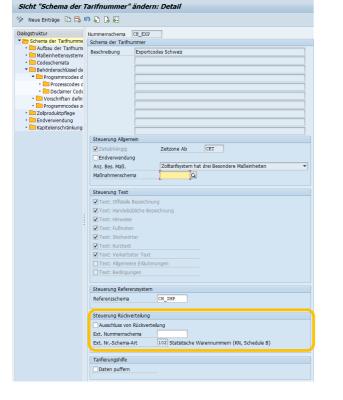
DETAILS – DELIVERED SOLUTIONS / SOLVED IMPROVEMENT REQUESTS

2831295 Retransfer of tariff numbers to feeder system as commodity codes: ABAP Dictionary	221453 Retransfer of Classification to S/4HANA S
Improvement Option to retransfer tariff numbers to the feeder system. Customer benefit In addition to the commodity codes, the customer now also has the option of distributing tariff numbers to the feeder system. These tariff numbers become commodity codes in the feeder system. As a result, the customer is able to transfer products that have been classified for Switzerland to the feeder system. Delivery 1) Implement the correction instructions. 2) Implement the correction instructions from SAP Note 2869452. 2) Execute the report /SAPSLL/TCOTS_STCTS_EXC_SET. 3) You can then activate the retransfer for numbering schemes for tariff numbers in customizing.	Please describe your improvement request The retransfer of classification from GTS to S/4HANA is only possible for schemes of type 102 (commodity codes). This restriction affects the retransfer of classification Switzerland, because the scheme used for the export is of type 101 (tariff code). What is the opportunity/problem the request will address? Companies working with E-DEC and the Swiss Classification will be not able to retransfer this classification to S/4HANA and tables /SAPSLL/CLSNR and /SAPSLL/CLSNRT. What is the expected benefit? Retransfer E-DEC classifications to S/4HANA and use this information on the invoid as today.

DETAILS – DELIVERED SOLUTIONS / SOLVED IMPROVEMENT REQUESTS

Retransfer of tariff numbers to feeder system as commodity codes: ABAP 221453 Retransfer of Classification to S/4HANA 2831295 Dictionary


1. Customizing for tariff numbers enhanced



2. Tariff numbers & commodity codes can be transferred Stat Warannummarn (Sta

		1	
Nummernschema	CH_EXP		
Textart Tarifsystem	Offizielle Bez		
Sprachenschlüssel	DE		
Ausschlußland			
	🔄 Nummernse	chema des Zolltarifsystems (2) 21 Einträge gefunden	
	Einschrär	ikungen	
	Schema *	Beschreibung	
	AU_AHECC	Australian Harmonized Export Commodity Classification	
	CH_BANZ_PR	Exportcodes 8-Steller /Grunddaten Schweiz	
	CH_EXP	Exportcodes Schweiz	
	CH_IMP	Importcodes Schweiz - Customs Info	
	CH_TEST	Testschema für die hierarchische Struktur von CH Import	
	CN_CIET	Customs Import & Export Tariff of China	
	DEEZT	Elektronischer Zolltarif DE	
	EU_TARIC	Integrierter gemeinschaftlicher Zolltarif (TARIC EU)	
	EUSTA	Statistische Warennummer EU	
	FTN_TEST		
	NZ_WTON	Tarifcode Neuseeland	
	SOVA	Statistische Warennummer aus SOVA-Leitdatei	
	US_HTS	obsolet - Harmonized Tariff Schedule of the U.S obsolet	
	US_HTS_CI	obsolet - HTS US Cust. Info - obsolet	
		obsolet - Harmonized Tariff Schedule of the U.S.	
		Harmonized Tariff Schedule of the U.S.	
		obsolet - HTS US PST AG- obsolet	
	US_SCHB	US Schedule B	
		US Schedule B	
	US_SCHEDB		
	ZCI_GUID01	Harmonized Tariff Schedule of the U.S.	
	21 Einträge		

Overview of improvements identified as Already Available



Improvement Requests Already Offered (1/2)

Category	ID	Title	Votes	Comments	Additional Info
Compliance Management	<u>219160</u>	Display Release Reason code on SPL BP Audit Trail		The Release Reason Code is already available in the new audit 16 trail.	
Compliance Management	<u>218104</u>	Partial Embargoes		The realization of this functionality is possible via licenses 14 management in Compliance.	
Compliance Management	<u>224607</u>	Case Management for Goods Subject to Restrictions and Prohibitions		This already works for blocked documents and will not be 7 enhanced further.	
Compliance Management	<u>224872</u>	TREX Job Failure		6 This is fixed already via note 2755486.	see SAP note 2755486.
Customs Management	223806	Master Data - Maintenance of customs-related data in Material Master Data		See SAP Note 1854700. Additional information is available here: https://influence.sap.com/sap/ino/xs/rest/common/attachment_dow 11 nload.xsjs/46733	See SAP Note 1854700.
Customs Management	<u>218037</u>	Capture Printed Documents as Attachments in the Declaration		9 Please find the documentation in the referenced note!	See SAP Note 2807980
Customs Management	<u>218282</u>	Include header document category in /SAPSLL/CUHD_DOC_EXP & /SAPSLL/CUHD_DOC_IMP		By using the Search help (F4) to dispaly customs declarations (Menu -> Export> Edit Customs declaration) choose tab Paper/Verification Document. Here you can search customs declarations by requested AWB number, etc. which are stored on 9 header level.	
Customs Management	<u>218677</u>	Ability to automatically update all relevant regulations when doing massload customs tariff code		Prerequisite is that the flag "adopt derived numbers" in TA 9/SAPSLL/PR_CLWB_CUS should be set.	
Customs Management	218666	Enable a GTS "correlation " table between different customs codes used over the globe		This requirement can be handled by using numerbing sets 6 (help.sap.com/GTS> Customs Management> Classification) By using the Search help (F4) to dispaly customs declarations (Menu -> Export> Edit Customs declaration) choose tab Paper/Verification Document. Here you can search customs	click here for more details
Customs Management	218686	Search by Header Level for import/export declarations		declarations by requested AWB number, etc. which are stored on 6 header level.	

Improvement Requests Already Offered (2/2)

Category	ID	Title	Votes	Comments	Additional Info
Trade					
Preference	224120	Possiblity to cancel complete requested long-term vendor declaration		A request can be completely deleted if not relevant for aggregation.	
Management Trade Preference Management		Fehlende History GTS-Beschaffungs-Kennzeichen / Missing history Procurement indicator		With SAP GTS 11.0 SP13, the display of change documents has been improved. Flat list, no more hierarchical display. This makes information easier to read and with a better overview. This also affects the changes of the procurement indicator, which can be represented by suitable filtering.	
Trade Preference					
Management	223906	Free Trade Agreement EU-Japan (JEFTA)	24	find further details in the corresponding Legal Change Note	see SAP note
Trade Preference Management	222965	Anzeige Gesamtwert Vorkomponenten in Präferenzkalkulation / Display Value components Preference		In the calculation log, the totals of the components w/ and w/o origin are not in the component list, but above the list at the level of the manufactured good (see ALV list "Preference Data"). These values are in the fields "Origin Value" (/SAPSLL/PRE_VALOR) and "Non-Origin Value." (/SAPSLL/PRE_VALNO).	
Trade Preference Management	225045	Change of selection parameter "Selection from" @ worklist	8	see SAP Note 2595695	<u>see SAP Note 2595695</u>
Trade Preference Management	218672	Enhance GTS Vendor and Customer Master for storing Trade Compliance contact info		For the use preference management to send Long-Term Venodr Declaration Requests to vendors and Long-Term Vendor Declarations to customers, email adresses of business partners shall be maintained in SAP GTS. Further details, see also SAP Note 2399045	<u>see SAP Note 2399045</u>
Intrastat	<u>219373</u>	Article description Intrastat declaration AT & CoO + UstID declaration BE		The requirement for Belgium is fulfilled with SAP Note 2717862. The requirement for Austria is not planned to be developed by SAP	. <u>See SAP Note 2717862</u>
Other	<u>218030</u>	Add SE16N Transaction to GTS		Please see notes 2124497 and 2140958, they include all the necessary changes to be done.	See SAP Notes 2124497 and 2140958